A review of Burmese amber arachnids

Paul A. Selden^{1,2,3} and Dong Ren²: ¹Department of Geology and Paleontological Institute, University of Kansas, 1475 Jayhawk Boulevard, Lawrence, KS 66045, USA; E-mail: selden@ku.edu ²College of Life Sciences, Capital Normal University, Beijing 100048, People's Republic of China; ³The Natural History Museum, Cromwell Road, London, SW7 5BD, UK.

Abstract. Fossils from the mid-Cretaceous (c. 99 Ma) Myanmar (Burma) amber include all extant orders of Arachnida, including the earliest representatives of Schizomida, Parasitiformes, and Palpigradi. Schizomids are figured from Burmese amber herein for the first time. The most abundant and diverse arachnid order is the Araneae, with 38 families, 93 genera, and 165 species recorded to date. The araneofauna is dominated by haplogynes and palpimanoids, whilst araneoids are rare and members of the RTA clade absent. The arachnofauna is typical of a tropical rainforest habitat, which concurs with evidence from other Burmese amber biota.

Keywords: Burmite, Cenomanian, Cretaceous, Mesozoic, Myanmar

Amber from Myanmar (Burma), sometimes known as burmite, has been known for more than 2000 years in Asia. According to Laufer (1907), amber was most probably traded between the Ai lao, the many tribes of the present-day Chinese province of Yunnan, and Burma during the first century AD. Later Chinese writings described the amber trade, and it was first mentioned in European literature in the 17th Century by the Portuguese Jesuit Fr Alvarez Semedo (1643, see also 1655). Further details about the history of burmite can be found in Zherikhin & Ross (2000) and Poinar et al. (2008). Burmite is increasingly sold today for its spectacular inclusions of plants, animals, and fungi. Burmese amber hosts an abundant and diverse biota, including: bryophytes, ferns, gymnosperms, angiosperms, fungi, molluscs, onychophorans, vertebrates, nematodes, and arthropods. Burmese is not the oldest amber with arthropod inclusions, but it is one of the most prolific sources today.

The first Burmese amber arachnid inclusions were reported by Cockerell (1917a,b, 1920), from material sent by R.C.J. Swinhoe of Mandalay (Zherikhin & Ross 2000): the pseudoscorpions Electrobisium acutum Cockerell, 1917b and Amblyolpium burmiticum (Cockerell, 1920), and the acariform mite Cheyletus burmiticus Cockerell, 1917. At that time, the age of the amber was unknown; the pieces occur in a clay of Miocene (5–23 Ma) age, but Cockerell (1917a,b) suggested that they may have been reworked from much older deposits, perhaps even Upper Cretaceous. However, interest in Burmese amber waned after the flow of material ceased, and was only re-ignited at the turn of the 21st Century, when material started to become widely available again, and modern dating showed it to be of mid-Cretaceous (99 Ma) age. After 1920, no more arachnids were described from burmite until 2002 (Grimaldi et al. 2002; Lourenço 2002) (Fig. 1). Thereafter, new species have been reported most years, with exceptionally large numbers of arachnids, mainly spiders, described by Jörg Wunderlich in his large tomes on the fauna (Wunderlich 2008b, 2012a,b, 2015a,b, 2017a,b) (Fig. 1).

GEOLOGY

Burmese amber today comes from a single locality in remote Upper Burma, at Noije Bum hill, Hukawng Valley, northern Myanmar (see location map in Kania et al. 2015). The amber mine and its geological setting was described in detail by Cruickshank & Ko (2003). The amber is dug out by hand, by local Kachin people, in pits along the narrow exposures. Annual production of amber depends on market conditions. It reached 11,000 kg per annum in 1906 (Cruickshank & Ko 2003), but has only reached 500 kg per year more recently (Poinar et al. 2008).

The Indian geologist Noetling (1893) thought its age was Miocene, on account of the similarity of the greenish clays to Miocene rocks nearby. He did record an ammonite in a loose pebble during his visit, but considered it came from further afield. An Eocene (c. 34-56 Ma) age for the strata was proposed by Stuart (1923), based on the presence of the large foraminiferan Nummulites, a conclusion supported by Chhibber (1934). Later workers, e.g., Zherikhin & Ross (2000), considered the age of the amber to be Cretaceous, based on its insect content, but thought the pieces were reworked into Eocene-age sediments. Sahni & Sastri (1957) described another foraminiferan, the Cretaceous Orbitolina, from the area, but thought that these fossils, too, were derived inclusions in Eocene sediments. It was the detailed study by Cruickshank & Ko (2003) which showed the host clays to be Cretaceous in age. They discovered an in situ ammonite during their visit, reported the results of palynological investigations, and re-evaluated the misconceptions of previous workers. More recently, the age of Burmese amber has been dated radiometrically to 98.79 ± 0.62 Ma based on U-Pb zircon dating of the volcaniclastic matrix (Shi et al. 2012).

Burmese amber varies from deep red in color, through orange (the commonest, Fig. 2A), to light, transparent yellow, commonly containing fine bubbles (Grimaldi et al. 2002). Some pieces are flattened and lens-shaped, but rarely contain animal inclusions. Arthropods are most commonly found in pieces shaped like flows or runnels; these comprise no more than 3–4% by mass of all the amber studied by Grimaldi et al.




Figure 1.—Graph showing number of fossil arachnid species described from Burmese amber each year from 1917 to the present day (o), and cumulative curve (color). Landmark papers indicated. Data mainly from Dunlop et al. (2017), updated.

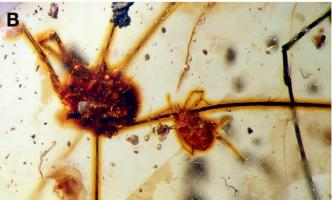
(2002) but yielded approximately 85% of the arthropods. In general, arthropod remains occur at the rate of about 46 inclusions per kg of extracted amber. Regarding the source of the resin, spores of both Araucariaceae and Taxodiaceae, both of which contain species which are copious resin producers today, have been found in the amber (Cruickshank & Ko 2003). More recently, nuclear magnetic resonance studies have suggested that the source is most likely an araucariacean tree similar to the modern New Zealand Kauri pine, *Agathis* (Poinar et al. 2007). However, it was pointed out by Grimaldi & Ross (in press) that leafy shoots of *Metasequoia* (Cupressaceae) are common in Burmese amber pieces, so that is a further possibility.

The Myanmar amber locality lies within the West Burma terrane (Broly et al. 2015), which was considered to have rifted off from northwest Australia in the Late Jurassic (156 Ma) and drifted northwards, finally colliding with the Eurasian marginal Sibumasu terrane at around 80 Ma (Heine & Müller 2005; Seton et al. 2012). In this scenario, the amber forest bearing the arachnid fauna was living at the time on an island which had separated from Australia some 75 million years earlier. However, more recent ideas of Metcalfe (2013) suggest that the West Burma terrane formed part of a continent which separated from Australia in the Devonian as the Paleo-Tethys Ocean opened, and then collided with Eurasia (including the North and South China blocks) by Jurassic times. In the latter scenario, the arachnid fauna spread onto the West Burma terrane from Eurasia sometime between Jurassic and mid-Cretaceous times.

PALEONTOLOGY

The first reviews of Burmese amber arthropods were by Ross & York (2000), who listed the published (type and figured) specimens to that date, and Rasnitsyn & Ross (2000), who listed the families represented in the collections of the Natural History Museum, London (BMNH), including both published and unpublished specimens. The BMNH housed the only scientific collection of Burmese amber at the time, collected early in the 20th Century by R.C.J. Swinhoe (Grimaldi et al. 2002). At the turn of the 21st Century, the arachnid list consisted of one unidentified scorpion (figured in Ross 1998); four specimens of two published pseudoscorpion species (Cockerell 1917a, 1920), and 34 unidentified; 164 mites and ticks, including at least six families, the majority (122) unidentified, and one published (Cockerell 1917b); and 36 spiders in 7 families, but 26 unidentified. The four orders of arachnids known from Burmese amber numbered 239 specimens out of a total of 1198 arthropods in the collection (~20%). Grimaldi et al. (2002) included both BMNH and American Museum of Natural History (AMNH) specimens in their survey, the latter collection having been made in the ensuing two years and amounting to three times as many plant and animal inclusions as those listed for London. These authors added three scorpion fragments, 11 undetermined pseudoscorpions, 207 mites (206 undetermined and one tick), and 128 spiders (10 specimens in eight families, 118 undetermined), making a total of four scorpions, 49 pseudoscorpions, 371 mites and ticks, and 162 spiders: 586 arachnid specimens altogether. A survey by Ross et al. (2010) produced








Figure 2.—A. Typical polished cabochon of Burmese amber, containing arthropod inclusions as well as bubbles and debris; B. Acariformes attached (or adjacent?) to the leg of an opilionid; B. Undescribed Acariformes.

the first Opiliones Sundevall, 1833 (two species: Giribet & Dunlop 2005; Poinar 2008), the first described scorpions (two species: Lourenço 2002; Santiago-Blay et al. 2004), two more mites (Poinar & Brown 2003; Poinar & Buckley 2008), and 19 spider species (Penney 2003a, 2004a, 2005; Wunderlich, 2008b). Rasnitsyn et al. (2016) surveyed all Cretaceous ambers, with a supplementary chart listing many recently identified but undescribed arachnids, especially acariform mites. Ross (2017) has published an online list of Burmese amber biota, including arachnids, based on Ross et al. (2010) updated to include the most recent records. Table 1 is a list of families and described species of arachnids recorded from Burmese amber, updated from Ross (2017). Unless otherwise stated, all specimens illustrated here are held in the collections of the College of Life Sciences, Capital Normal University, Beijing.

Order Acariformes Zachvatkin, 1952

While a great many mites are known from Burmese amber (e.g., listed by Kartsev & Makarova in Rasnitsyn & Ross 2000, and Rasnitsyn et al. 2016) (Figs. 2B,C), only two have been described in the literature: *Cheyletus burmiticus* Cockerell, 1917b, and *Protoresinacarus brevipedis* Khaustov & Poinar, 2010. *Cheyletus burmiticus* was placed in the modern family Cheyletidae Leach, 1815, which also contains fossil mites from the Eocene Baltic amber (Koch & Berendt 1854) and Green River (Bradley 1931) deposits. Cheyletidae Leach, 1815 is a large family of mites belonging to the Parasitengona Oudemans, 1909; they are mostly free-living predators but some are permanent ectoparasites of small mammals and birds at the present day. Regarding *C. burmiticus*, Bochkov & Sidorchuk (2016) concluded that it is a heteromorphic male of a free-living cheyletid.

Protoresinacarus brevipedis was placed in the extant, previously monotypic family Resinacaridae Mahunka, 1975 (cohort Heterostigmatina Berlese, 1899, superfamily Pyemotoidea Oudemans, 1937) by Khaustov & Poinar (2010). The specimens occur adjacent to a mantispid neuropteran, Doratomantispa burmanica Poinar, 2011 (in Poinar & Buckley 2011), from which the authors concluded that the mites were phoretic.

A great many specimens of acariform mites in Burmese amber are undescribed and available for study. A list of identified families was provided by Sidorchuk in the supplementary information of the paper by Rasnitsyn et al. (2016).

Order Amblypygi Thorell, 1882

The first Burmese amber amblypygid to be described was *Kronocharon prendinii* Engel & Grimaldi, 2014. Two additional species were described by Wunderlich (2015a): *K. engeli* Wunderlich, 2015 and *K. longicalcaris* Wunderlich, 2015. Interestingly, the holotype of *K. prendinii* is an adult female preserved with three nymphs in the same piece of amber, inferring the possible antiquity of maternal care in these animals. An undescribed specimen of *Kronocharon* is illustrated here (Fig. 3). Fossil amblypygids are known from the Carboniferous of Europe and North America, the Cretaceous (Dunlop & Martill 2002), and Cenozoic ambers (Dunlop et al. 2017). These nocturnal animals inhabit crevices in bark, under

Table 1.—List of families and described species of arachnids recorded from Burmese amber. Data mainly from Ross (2017), updated. Note: some of these determinations are erroneous; see text for details.

Arachnida (12 orders, 87 families, 123 genera, 213 species) Acariformes (15 families, 2 genera, 2 species)

Anystidae

Archaeorchestidae

Bdellidae

Caeculidae

Cheyletidae

Chevletus burmiticus Cockerell, 1917b

Enantioppiidae?

Eremaeidae

Erythraeidae

Eupodidae

Gymnodameidae

Malaconothridae?

Neoliodidae

Oribatellidae

Oribotritiidae?

Resinacaridae

Protoresinacarus brevipedis Khaustov & Poinar, 2010

Tuckerellidae

Amblypygi (1 genus, 3 species)

Family incertae sedis

Kronocharon engeli Wunderlich, 2015a

Kronocharon longicalcaris Wunderlich, 2015a

Kronocharon prendinii Engel & Grimaldi, 2014

Araneae (38 families, 93 genera, 165 species)

Archaeidae

Burmesarchaea alissa Wunderlich, 2017b

Burmesarchaea caudata Wunderlich, 2017b

Burmesarchaea crassicaput Wunderlich, 2017b

Burmesarchaea crassichaelae Wunderlich, 2017b

Burmesarchaea gibber Wunderlich, 2017b

Burmesarchaea gibberoides Wunderlich, 2017b

Burmesarchaea grimaldii (Penney, 2003a)

Burmesarchaea longicollum Wunderlich, 2017b

Burmesarchaea longissipes Wunderlich, 2015b

Burmesarchaea pilosus Wunderlich, 2015b

Burmesarchaea propinqua Wunderlich, 2017b Burmesarchaea pseudogibber Wunderlich, 2017b

Burmesarchaea pustulata Wunderlich, 2017b

Burmesarchaea quadrata Wunderlich, 2017b

Burmesarchaea speciosus Wunderlich, 2008b

Eomysmauchenius dubius Wunderlich, 2017b

Eomysmauchenius septentrionalis Wunderlich, 2008b

Filiauchenius paucidentatus Wunderlich, 2008b

Planarchaea kopp Wunderlich, 2015b

Planarchaea oblonga Wunderlich, 2017b

Planarchaea ovata Wunderlich, 2017b

†Burmadictynidae

Burmadictyna clava Wunderlich, 2015b

Burmadictyna excavata Wunderlich, 2015b

Burmadictyna pectin Wunderlich, 2008b

Burmadictyna postcopula Wunderlich, 2017b

Eodeinopis longipes Wunderlich, 2017b

†Burmascutidae

Burmascutum aenigma Wunderlich, 2008b

†Burmathelidae

Burmathele biseriata Wunderlich, 2017b

Corinnidae?

†Cretaceothelidae

Cretaceothele lata Wunderlich, 2015b

Table 1.—Continued.

Deinopidae

Deinopedes tranquillus Wunderlich, 2017b

Dipluridae

Cethegoides patricki Wunderlich, 2017b

Phyxioschemoides collembola Wunderlich, 2015b

†Eopsilodercidae

Eopsiloderces loxosceloides Wunderlich, 2008b

Eopsiloderces serenitas Wunderlich, 2015b

Loxoderces curvatus Wunderlich, 2017b

Loxoderces longicymbium Wunderlich, 2017b

Loxoderces rectus Wunderlich, 2017b

Praepholcus huberi Wunderlich, 2017b

†Fossilcalcaridae

Fossilcalcar praeteritus Wunderlich, 2015b

Hersiliidae

Burmesiola cretacea Wunderlich, 2011

Burmesiola daviesi Wunderlich, 2015b

Spinasilia dissoluta Wunderlich, 2015b

Hexathelidae

Alioatrax incertus Wunderlich, 2017b

†Lagonomegopidae

Albiburmops annulipes Wunderlich, 2017b

Archaelagonops propinquus Wunderlich, 2015b Archaelagonops salticoides Wunderlich, 2012b

Archaelagonops scorsum Wunderlich, 2015b

Burlagonomegops eskovi Penney, 2005

Cymbiolaganops cymbiocalcar Wunderlich, 2015b

Lagonoburmops plumosus Wunderlich, 2012b

?Lagonomegops tuber Wunderlich, 2015b

Lineaburmops beigeli Wunderlich, 2015b

Lineaburmops hirsutipes Wunderlich, 2015b

Myanlagonops gracilipes Wunderlich, 2012b Parviburmops brevipalpus Wunderlich, 2015b

?Parviburmops bigibber Wunderlich, 2017b

?Paxillomegops brevipes Wunderlich, 2015b

?Paxillomegops comutus Wunderlich, 2017b

Paxillomegops longipes Wunderlich, 2015b

Picturmegops signatus Wunderlich, 2015b

Planimegops parvus Wunderlich, 2017b

Leptonetidae

Palaeoleptoneta calcar Wunderlich, 2012b

Palaeoleptoneta crus Wunderlich, 2017b

†Micropalpimanidae

Micropalpimanus poinari Wunderlich, 2008b

†Mongolarachnidae

Longissipalpus cochlea Wunderlich, 2017b

Longissipalpus magnus Wunderlich, 2015b Longissipalpus maior Wunderlich, 2015b

Longissipalpus minor Wunderlich, 2015b

Pedipalparaneus seldeni Wunderlich, 2015b

Mysmenidae?

Nephilidae?

'Nephila' burmanica (Poinar & Buckley, 2012)

Oecobiidae

Retrooecobius chomskyi Wunderlich, 2015b Retrooecobius convexus Wunderlich, 2015b

Zamilia aculeopectens Wunderlich, 2015b

Zamilia antecessor Wunderlich, 2008b

Zamilia quattuormammillae Wunderlich, 2015b

Oonopidae

Burmorchestina acuminata Wunderlich, 2017b Burmorchestina biangulata Wunderlich, 2017b

Burmorchestina plana Wunderlich, 2017b

Burmorchestina pulcher Wunderlich, 2008b

Table 1.—Continued.

Burmorchestina pulcheroides Wunderlich, 2017b Burmorchestina tuberosa Wunderlich, 2017b

Palpimanidae

†Parvithelidae

Parvithele muelleri Wunderlich, 2017b Parvithele spinipes Wunderlich, 2017b Pulvillothele haupti Wunderlich, 2017b

†Pholcochyroceridae

Autotomiana hirsutipes Wunderlich, 2015b Pholcochyrocer altipecten Wunderlich, 2017b ?Pholcochyrocer baculum Wunderlich, 2012b Pholcochyrocer guttulaeque Wunderlich, 2008b Pholcochyrocer pecten Wunderlich, 2012b Spinicreber antiquus Wunderlich, 2015b Spinipalpus vetus Wunderlich, 2015b

†Plumorsolidae

Burmorsolus nonplumosus Wunderlich, 2015b Pseudorsolus crassus Wunderlich, 2015b

†Praearaneidae

Praearaneus bruckschi Wunderlich, 2017b

†Praeterleptonetidae

Biapophyses beate Wunderlich, 2015b Crassitibia longispina Wunderlich, 2015b Crassitibia tenuimana Wunderlich, 2015b Curvitibia curima Wunderlich, 2015b Groehnianus burmensis Wunderlich, 2015b Hypotheridiosoma falcata Wunderlich, 2015b Hypotheridiosoma paracymbium Wunderlich, 2012b Palaeohygropoda myanmarensis Penney, 2004a Parvispina tibialis (Wunderlich, 2011) Praeterleptoneta spinipes Wunderlich, 2008b Spinipalpitibia maior Wunderlich, 2015b

Psilodercidae

Aculeatosoma pyritmutatio Wunderlich, 2017b Leclercera ellenbergeri Wunderlich, 2015b Leclercera longissipes Wunderlich, 2012b Leclercera sexaculeata Wunderlich, 2015b Leclercera spicula Wunderlich, 2012b Priscaleclercera paucispina Wunderlich, 2017b Proterpsiloderces longisetae Wunderlich, 2015b ?Psiloderces filiformis Wunderlich, 2012b

Segestriidae

Denticulsegestria rugosa Wunderlich, 2015b Myansegestria caederens Wunderlich, 2015b Myansegestria engin Wunderlich, 2015b Parvosegestria longitibialis Wunderlich, 2015b Parvosegestria obscura Wunderlich, 2015b Parvosegestria pintgu Wunderlich, 2015b Parvosegestria triplex Wunderlich, 2015b

Sparassidae?

†Spatiatoridae

Spatiator putescens Wunderlich, 2015b

Telemidae

?Telemophila crassifemoralis Wunderlich, 2017b

Tetrablemmidae

Bicornoculus levis Wunderlich, 2015b Brignoliblemma bizarre Wunderlich, 2017b Brignoliblemma nala Wunderlich, 2017b Brignoliblemma paranala Wunderlich, 2017b Cymbioblemma comiger Wunderlich, 2017b Electroblemma bifida Selden, Zhang & Ren, 2016c ?Eogamasomorpha clara Wunderlich, 2015b Eogamasomorpha hamata Wunderlich, 2017b

Table 1.—Continued.

Eogamasomorpha nubila Wunderlich, 2008b Eoscaphiella ohlhoffi Wunderlich, 2011 Furcembolus andersoni Wunderlich, 2008b Furcembolus crassitibia Wunderlich, 2017b Furcembolus grossa Wunderlich, 2017b Furcembolus longior Wunderlich, 2017b Longissithorax myanmarensis Wunderlich, 2017b Longithorax furca Wunderlich, 2017b Palpalpaculla pulcher Wunderlich, 2017b Praeterpaculla armatura Wunderlich, 2015b Praeterpaculla biacuta Wunderlich, 2015b Praeterpaculla dissolata Wunderlich, 2015b Praeterpaculla equester Wunderlich, 2015b Praeterpaculla tuberosa Wunderlich, 2015b Saetosoma filiembolus Wunderlich, 2012b Uniscutosoma aberrans Wunderlich, 2015b

? Eogamasomorpha unicomis Wunderlich, 2017b

Tetragnathidae?

Thomisidae?

Theridiosomatidae

Leviunguis bruckschi Wunderlich, 2012b Theridiidae

Cretotheridion inopinatum Wunderlich, 2015b Uloboridae

Bicalamistrum mixtum Wunderlich, 2015b
Burmuloborus antefixus Wunderlich, 2015b
Burmuloborus parvus Wunderlich, 2008b
?Burmuloborus prolongatus Wunderlich, 2015b
Furculoborus patellaris Wunderlich, 2017b
Kachin fruticosus Wunderlich, 2017b
Microuloborus birmanicus Wunderlich, 2015b
Ocululoborus curvatus Wunderlich, 2012b
Palaeomiagrammopes vesica Wunderlich, 2008b
Paramiagrammopes cretaceus Wunderlich, 2015b
Paramiagrammopes patellidens Wunderlich, 2015b
Paramiagrammopes patellidens Wunderlich, 2015b
Propterkachin magnooculus Wunderlich, 2017b

†Vetiatoridae

Pekkachilus vesica Wunderlich, 2017b Vetiator gracilipes Wunderlich, 2015b

Opiliones (3 families, 3 genera, 3 species)

Epedanidae

Petrobunoides sharmai Selden, Dunlop, Giribet, Zhang & Ren, 2016

†Halithersidae

Halitherses grimaldii Giribet & Dunlop, 2005 Stylocellidae

Palaeosiro burmanicum Poinar, 2008

Palpigradi (1 family, 1 genus, 1 species)

Eukoeneniidae

Electrokoenenia yaksha Engel & Huang, 2016 Parasitiformes (4 families, 4 genera, 4 species)

Argasidae

Ixodidae

Amblyomma sp.

Amblyomma birmitum Chitimia-Dobler et al., 2017 Compluriscutula vetulum Poinar & Buckley, 2008

Cornupalpatum burmanicum Poinar & Brown, 2003

Opilioacaridae

?Opilioacarus groehni Dunlop & Oliveira Bernardi, 2014 Polyaspididae

Pseudoscorpiones (4 families, 3 genera, 3 species) Cheiridiidae

Table 1.—Continued.

Electrobisium acutum Cockerell, 1917a

Chernetidae

Feaellidae

Protofeaella peetersae Henderickx, 2016

Garypinidae

Amblyolpium burmiticum (Cockerell, 1920)

Ricinulei (4 families, 4 genera, 7 species)

†Hirsutisomatidae

Hirsutisoma acutiformis Wunderlich, 2017b Hirsutisoma bruckschi Wunderlich, 2017b

Hirsutisoma denticulata Wunderlich, 2017b

†Monooculricinuleidae

Monooculricinuleus incisus Wunderlich, 2017b

Monooculricinuleus semiglobolus Wunderlich, 2017b

†Poliocheridae

?Poliochera cretacea Wunderlich, 2012b

†Primoricinuleidae

Primoricinuleus pugio Wunderlich, 2015b

Schizomida

Scorpiones (7 families, 9 genera, 22 species)

Buthidae

Archaeoananteroides maderai Lourenço, 2016 in Lourenço & Velten (2016b)

Chaerilidae

Electrochaerilus buckleyi Santiago-Blay, Fet, Solegrad & Anderson, 2004

†Chaerilobuthidae

Chaerilobuthus birmanicus Lourenço, 2015f

Chaerilobuthus bruckschi Lourenço, 2015f

Chaerilobuthus complexus Lourenço & Beigel, 2011

Chaerilobuthus enigmaticus Lourenço, 2015d

Chaerilobuthus gigantosternum Lourenço, 2016a

Chaerilobuthus longiaculeus Lourenço, 2013

Chaerilobuthus schwarzi Lourenço, 2015 in Lourenço & Velten (2015)

Chaerilobuthus serratus Lourenço, 2016a

†Palaeoburmesebuthidae

Betaburmesebuthus bellus Lourenço, 2016b

Betaburmesebuthus bidentatus Lourenço, 2015c

Betaburmesebuthus fleissneri Lourenço, 2016 in Lourenço & Velten (2016)

Betaburmesebuthus kobberti Lourenço, 2015 Lourenço & Beigel (2015)

Betaburmesebuthus larafleissnerae Lourenço, 2016 in Lourenço & Velten (2016c)

Betaburmesebuthus muelleri Lourenço, 2015c

Palaeoburmesebuthus grimaldii Lourenço, 2002

Palaeoburmesebuthus ohlhoffi Lourenço, 2015f

†Palaeoeuscorpiidae

Archaeoscorpius cretacicus Lourenço, 2015e

Burmesescorpiops groehni Lourenço, 2016a

†Palaeotrilineatidae

Palaeotrilineatus ellenbergeri Lourenço, 2012

†Sucinolourencoidae

Sucinlourencous adrianae Rossi, 2015

Solifugae (1 genus, 1 species)

Family incertae sedis

Cushingia ellenbergeri Dunlop, Bird, Brookhart & Bechly, 2015 Thelyphonida (1 family, 2 genera, 2 species)

Thelyphonidae

Mesothelyphonus parvus Cai & Huang, 2016

Family incertae sedis

Burmathelyphonia prima Wunderlich, 2015a



Figure 3.—Undescribed specimen of the amblypygid *Kronocharon* Engel & Grimaldi, 2014, scale bar = 1 mm.

stones, and in caves, generally in humid tropical and subtropical regions of the world.

Order Araneae Clerck, 1757

By far the largest number of arachnids recorded in Burmese amber belong to this order (some 165 described species in 93 genera), mainly due to the work of Wunderlich (2008a,b, 2011a, 2012b, 2015b, 2017b). The first spiders described from Burmese amber, however, were by Penney (2003a, 2004a, 2005, 2006a). Of the 38 spider families found in the amber, 16 are extinct. The first Mesozoic member of the primitive suborder Mesothelae Pocock, 1892 was described by Wunderlich (2015b) as Cretaceothele lata Wunderlich, 2015b (Fig. 4B). Later, Wunderlich (2017b) described three new genera, including the first adult males, and placed the Cretaceous mesotheles in three new extinct families: Burmathelidae Wunderlich, 2017b (Fig. 4A), Cretaceothelidae Wunderlich, 2017b, and Parvithelidae Wunderlich, 2017b. Mesotheles are known today only from south-east Asia, including China and Japan, but are known from the Euramerican region which was tropical in the Carboniferous and Permian periods (Dunlop et al. 2017).

A number of mygalomorphs are known in Burmese amber, including members of Hexathelidae Simon, 1892, Atypidae Thorell, 1870, Dipluridae Simon, 1889 (Fig. 4C), and the extinct Fossilcalcaridae Wunderlich, 2015b. They are repre-




Figure 4.—Mesothele, mygalomorph and haplogyne Araneae in Burmese amber. A. Mesothele spider (possibly *Burmathele* Wunderlich, 2017), dorsal view; B. Mesothele spider (possibly *Cretaceothele* Wunderlich, 2015), dorsal view; C. Mygalomorph spider (Dipluridae?); D. Ochyroceratid spider.

sented predominantly by adult males (no females but some juveniles and exuviae), presumably because adult males leave their retreats to search for females.

Among araneomorph spiders, the haplogynes are well represented in the Burmese amber biota, with some 88 species in 45 genera. Four extinct families of haplogynes erected by Wunderlich are known exclusively from Burmese amber: Praeterleptonetidae Wunderlich, 2008b, Pholcochyroceridae Wunderlich, 2008b, Eopsilodercidae Wunderlich, 2008b, and Plumorsolidae Wunderlich, 2008b. As has been mentioned elsewhere (Selden & Penney 2010), Wunderlich's fossil families are generally diagnosed by unclear characters or combinations of characters of related families; they have never been tested cladistically, and the plethora of new names which result from inadequate description serves to muddle rather than elucidate relationships of these fossil spiders. Mongolarachnidae Selden, Shi & Ren, 2013 was established for a Jurassic genus of possibly orb weavers from China; Wunderlich (2015b, 2017b)

added two new genera and five species from Burmese amber to this family, which he (Wunderlich 2015b) also moved to the Haplogynae. Among living haplogynes, members of Ochyroceratidae Fage, 1912 (including Psilodercidae Deeleman-Rheinhold, 1995; Fig. 4D), Tetrablemmidae O. Pickard-Cambridge, 1873, Oonopidae Simon, 1890, and Segestriidae Simon, 1893 are well represented (Figs. 5A,C,D). Ochyroceratids and tetrablemmids are exclusively tropical/subtropical families, oonopids are most diverse in the tropics, while segestriids are cosmopolitan in range.

Among the 33 araneomorph families reported in Burmese amber, 13 are extinct. Micropalpimanidae Wunderlich, 2008b, Burmascutidae Wunderlich, 2008b, Burmadictynidae Wunderlich, 2017b, and Vetiatoridae Wunderlich, 2017b were erected for a few Cretaceous amber forms. Lagonomegopidae Eskov & Wunderlich, 1994 is a large family of spiders only known from Cretaceous ambers. Its name derives from its most characteristic feature: two large eyes on the anterolateral




Figure 5.—Haplogye and entelegyne Araneae in Burmese amber. A. Segestriid; B. Lagonomegopid; C. Tetrablemmid *Electroblemma bifida* Selden, Zhang & Ren, 2016c, holotype, dorsal view; D. *Electroblemma bifida*, paratype, dorsolateral view.

flanks of the carapace, a character unknown in any other fossil or extant spider family. Eighteen species in 11 genera are known from Burmese amber (Wunderlich 2015b, 2017b) (Fig. 5B). Spatiatoridae Petrunkevitch, 1942 is a family erected for a Baltic amber genus, to which Wunderlich (2006, 2008a, 2011b) added further Baltic species and two from Burmese amber (Wunderlich 2015b). Wunderlich (2017b) erected a new family, Vetiatoridae, to accommodate Vetiator Wunderlich, 2015b, formerly included in Spatiatoridae, and a new genus, Pekkachilus Wunderlich, 2017b. A large number of Burmese amber entelegynes belong to the superfamily Palpimanoidea (sensu Wood et al. 2012). In addition to species in the Micropalpimanidae, Lagonomegopidae and Spatiatoridae already mentioned, there are 23 species in the extant family Archaeidae C.L. Koch & Berendt, 1854 (which, incidentally, was first described from fossils in Baltic amber). Palpimanoids are relatively common and diverse in the Mesozoic compared to the present day, with species known from the Jurassic and Cretaceous periods, as well as Cenozoic deposits.

Oecobiidae Blackwall, 1862 and Hersiliidae Thorell, 1870 are represented in the Burmese amber by five and three species, respectively. Members of both of these families are ground, rock and bark dwellers. Among cribellate orb weavers in Burmese amber, there are five described species in Wunderlich's (2017b) extinct family Burmadictynidae, 14 in the extant Uloboridae Thorell, 1869, and the possible deinopid *Deinopedes tranquillus* Wunderlich, 2017. Like palpimanoids, cribellate orb weavers are relatively common and diverse among Mesozoic spiders, with species known from the Jurassic as well as the Cretaceous and Cenozoic.

There are a few, mainly doubtful, records of araneoids from Burmese amber. Wunderlich (2008b:644) recorded a juvenile "Araneoidea fam. indet.". Wunderlich (2015b) described a supposed theridiid, *Cretotheridion inopinatum* Wunderlich, 2015, in a new subfamily, Cretotheridiinae Wunderlich, 2015, distinguished from all other theridiids by the lack of a theridioid tarsal comb of serrate bristles (a synapomorphy for Theridiidae Sundevall, 1833 + Nesticidae

Simon, 1894: Griswold et al. 1998) and the lack of a prosomal-opisthosomal stridulatory organ (common in theridiids). One member of the Theridiosomatidae Simon, 1881. Leviunguis bruckschi Wunderlich, 2012, has been described from Burmese amber, though many more species await description according to Wunderlich (2017b), and this family is also known from other Cretaceous deposits (Selden 2010; Penney 2014). Finally, Geratonephila burmanica Poinar in Poinar & Buckley, 2012 was described by Poinar & Buckley (2012) as a member of the Nephilidae Simon, 1894 (recently returned to Araneidae Simon, 1895 by Dimitrov et al. 2017). Poinar & Buckley (2012) proposed that this was the first evidence of sociality among spiders in the fossil record because there are two specimens which they considered were conspecifics. Penney (2013) considered that, while their description of the holotype as a nephiline was correct, the evidence of sociality was unproven (see also reply by Poinar & Buckley 2013). Wunderlich (2015b) synonymized Geratonephila with Recent Nephila Leach, 1815, agreed with the comments of Penney (2013) that there was no evidence that the two specimens were conspecific, nor that it showed sociality. From his long experience of working with Burmese amber, during which time he had never seen a nephiline in the deposit, Wunderlich (2015b) considered that the amber was more likely from the Dominican Republic, of Miocene age, in which deposit Nephila is quite common, and suggested it might belong to Nephila tenuis Wunderlich, 1986.

The RTA clade (Dionycha, Lycosoidea, Amaurobioidea, Dictynoidea: Sierwald 1990; Coddington & Levi 1991), is known from the Mesozoic only from questionable records, including some in Burmese amber, although its roots likely extend back to that era (Dimitrov et al. 2017). For example, the questionable juvenile thomisid listed in Rasnitsyn & Ross (2000) is more likely to be a lagonomegopid. Wunderlich 2008b: 652) described a molted skin as "Araneae indet. (RTAclade?)" and, in the same article, several questionable Dictynidae O. Pickard-Cambridge, 1871. Wunderlich (2017b) added another doubtful member of the RTA clade from an immature male in Burmese amber. It is likely that this enormous group of spiders did not radiate until late in the Mesozoic, and many of its constituent families (e.g., Thomisidae Sundevall, 1833, Salticidae Blackwall, 1841) did not appear until the Cenozoic.

Order Opiliones Sundevall, 1833

Three genera and species of harvestman have been described from Burmese amber, yet many more are now available for study. *Halitherses grimaldii* Giribet & Dunlop, 2005 (Figs. 6A,C,D) was the first Mesozoic harvestman to be accurately described and named (previously recorded examples, not in amber, are either misidentified non-arachnids, or so poorly preserved as to be identifiable only as Opiliones). *Halitherses* was placed by Sharma & Giribet (2014) in Nemastomatidae Simon, 1879 (in the suborder Dyspnoi Hansen & Sørensen, 1904), but was later moved in its own extinct family, Halithersidae Dunlop, Selden & Giribet, 2016 following the discovery of a beautifully preserved penis (Dunlop et al. 2016) (Fig. 6C,D). Shear & Warfel (2016) have suggested that this family may belong within the superfamily Acropsopilionoidea Roewer, 1923.

Palaeosiro burmanicum Poinar, 2008 was the first Mesozoic record of the suborder Cyphophthalmi, and also the oldest record of the group; the oldest records prior to this are in Eocene Baltic and Bitterfeld ambers and were placed in the modern genus Siro Latreille, 1796 (Dunlop & Giribet 2003; Dunlop & Mitov 2011). Palaeosiro was originally placed in the European/North American family Sironidae before being transferred to the Southeast Asian family Stylocellidae by Giribet et al. (2012).

Petrobunoides sharmai Selden et al., 2016a (Figs. 6E,F) was described as the oldest member of the suborder Laniatores Thorell, 1876, and its first Mesozoic record; younger laniatoreans are known from Eocene Baltic and Miocene Dominican ambers (Cokendolpher & Poinar 1992; Ubick & Dunlop 2005). Selden et al. (2016a) placed Petrobunoides in the extant family Epedanidae Sørensen, 1886, which occurs today exclusively in south-east Asia, with a few species reaching as far north as Nepal and southern China (Kury 2007). Several additional Laniatores species are known from Burmese amber (Fig. 6B), which await formal description.

Order Palpigradi Thorell, 1888

Fossil palpigrades are extremely rare. Older references mentioned *Sternarthron zitteli* Haase, 1890 from the Altmühltal Formation (Solnhofen Limestone) of southern Germany, but this has been shown to be an insect nymph (Delclòs et al. 2008). Apart from the Burmese specimen mentioned below, the only other fossil palpigrade is *Paleokoenenia mordax* Rowland & Sissom, 1980, from the Pliocene Onyx Marble Formation (a cave deposit) of Arizona. Hence, the discovery of a fossil palpigrade in Burmese amber extended the fossil record of the group by some 95 million years. *Electrokoenenia yaksha* Engel & Huang in Engel et al. 2016 (Fig. 7A, B) was placed in the family Eukoeneniidae Petrunkevitch, 1955, the larger of the two extant families (4 genera, 85 named species; Giribet et al. 2014).

Order Parasitiformes Reuter, 1909

The Parasitiformes is the smaller of the two mite orders, and only 16 fossil species have been described (Dunlop et al. 2017), from strata of Cretaceous to Quaternary age. Of these, four are from the Burmese amber. ?Opilioacarus groehni Dunlop & Bernardi, 2014 is the oldest record of the suborder Opilioacarida Zachvatkin, 1952 (Fig. 7C), one of the most primitive acarine groups, whose members resemble tiny harvestmen. It was the third fossil opilioacarid to be described, others being known from Eocene Baltic amber (Dunlop et al. 2004, 2010).

A larval tick, *Amblyomma* sp., was identified by Klompen (in Grimaldi et al. 2002) and, most recently, a new species of *Amblyomma* has been described (Chitimia-Dobler et al. 2017). Two more larval ticks were described from the amber: *Cornupalpatum burmanicum* Poinar & Brown, 2003 and *Compluriscutata vetulum* Poinar & Buckley, 2008. All of these specimens belong to the modern family of hard ticks Ixodidae Koch, 1844 (suborder Ixodida Leach, 1815). Poinar (2015) has described patches of *Rickettsia*-like cells from the body cavity of the larval tick *Cornupalpatum burmanicum*.




Figure 6.—Opiliones in Burmese amber. A. *Halitherses grimaldii* Giribet & Dunlop, 2005 in an amber cabochon; B. Undescribed Laniatores; C. *Halitherses grimaldii* side view of body; D. *Halitherses grimaldii* detail of extended penis (see Dunlop et al. 2016); E. The oldest described Laniatores, *Petrobunoides sharmai* Selden et al., 2016a, holotype, dorsal view; F. *Petrobunoides sharmai*, left frontal view, showing chelicerae, pedipalps, and parts of legs I and II.

Order Pseudoscorpiones Latreille, 1817

Two pseudoscorpions from Burmese amber were described early in the twentieth century by Cockerell (1917a, 1920): *Electrobisium acutum* Cockerell, 1917a and *Amblyolpium burmiticum* (Cockerell, 1920). *Electrobisium* was placed in the extant Neobisiidae Chamberlin, 1930 by Cockerell (1917a), but Judson (1997, 2000) moved it to another extant family, Cheiridiidae Hansen, 1894. *Amblyolpium burmiticum*, originally placed in the extant genus *Garypus* L. Koch, 1873, was placed in another extant genus, *Amblyolpium* Simon, 1898, in the extant family Garypinidae Daday, 1889.

More recently, a third species was described: *Protofeaella peetersae* Henderickx in Henderickx & Boone, 2016. Henderickx & Boone (2016) placed this species in Feaellidae Ellingsen,

1906, pointing out that the superfamily Feaelloidea Ellingsen, 1906 constitutes the most primitive group within the pseudoscorpions, according to the study of Murienne et al. (2008). Judson (2017) studied an additional adult male of *Protofeaella* and considered it to be most likely a stem-group feaellid.

Judson (2000) mentioned the presence of fragmentary specimens of Chthonioidea and Cheliferoidea in the material housed in the BMNH. Many more pseudoscorpion specimens from Burmese amber (Fig. 8) are undergoing study at present, so a much greater diversity of this order is to be expected in the near future.

Order Ricinulei Thorell, 1876

Ricinulei is a small order of arachnids with extremely thick cuticle which live in tropical forests and caves. The first

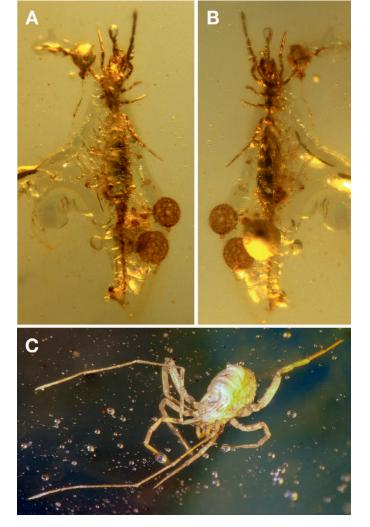


Figure 7.—Palpigradi and Parasitiformes in Burmese amber. A. Oldest known palpigrade, *Electrokoenenia yaksha* Engel & Huang, 2016, holotype, dorsal view; B. Same, ventral view. Specimen in the collection of the Nanjing Institute of Geology and Palaeontology, Chinese Academy of Sciences, Nanjing, China. C. Parasitiformes: Opilioacarida.

species ever described was a fossil, mistaken for a beetle: Curculioides ansticii Buckland, 1837. Ricinulei occur today only in Central America and the Caribbean region (including Texas caves), and in West Africa. Until recently, fossil Ricinulei were known only from the Carboniferous. Wunderlich (2012a) described the first Mesozoic ricinuleid specimens as Ricinulei indet. and ?Poliochera cretacea Wunderlich, 2012a (Fig. 9C). Later, Wunderlich (2015a) described another new genus and species as Primoricinuleus pugio Wunderlich, 2015a (Figs. 9A, B). Both of these Burmese amber species were known only from nymphs. Wunderlich (2015a) rearranged the higher classification of Ricinulei to accommodate unusual aspects of Primoricinuleus, which lacks visible opisthosomal segmentation and bears a reduced or absent fixed finger on the pedipalp. In Wunderlich's (2015a) scheme, all ricinuleids, living and extinct, would be in one suborder: Posteriorricinulei Wunderlich, 2015a, except for Primoricinuleus, for which the new





Figure 8.—Pseudoscorpiones in Burmese amber. A. Undescribed pseudoscorpion (Withiidae?); B. Undescribed pseudoscorpion (Chernetidae?).

suborder Primoricinulei Wunderlich, 2015a was erected. However, examination of the specimen (Wunderlich coll. F2635/BU/CJW) indicates that the pedipalp fixed finger is present on the right side. Nevertheless, the pedipalp morphology is unlike that seen in other ricinuleids, and the lack of obvious segmentation (although there are paired spots on the ventral surface where sulci would occur in other ricinuleids) is unusual, but probably not sufficient to place the nymphal specimen in its own suborder.

Wunderlich (2017a) described five more Burmese amber ricinuleids, in two new genera: *Hirsutisoma* Wunderlich, 2017a and *Monooculricinuleus* Wunderlich, 2017a, for which he also created monotypic families. He placed the new families in the suborder Primoricinulei on account of the wide sternum, the large eyes, absence of a median tarsal claw, and the presence of single, long finger on the pedipalp. *Hirsutisoma bruckschi* Wunderlich, 2017b is a complete adult male, showing the characteristic sperm transfer modifications of leg 3, and is the smallest known adult ricinuleid. *Hirsutisoma* shows extreme hairiness for a ricinuleid, particularly on the dorsal opisthosoma. *Monooculricinuleus* is named for the single pair of eyes on a median carapace eye tubercle: an extremely unusual




Figure 9.—Ricinulei in Burmese amber. A. *Primoricinuleus pugio* Wunderlich, 2015, dorsal view; B. Same, ventral view; C. *?Poliochera cretacea* Wunderlich, 2012, dorsal view; D. Aggregation of juvenile ricinuleids in a single amber cabochon.

feature compared to other ricinuleids. However, in a recent communication (Jörg Wunderlich *in litt.*, September 19, 2017), it appears that *Monooculricinuleus* is really an opilionid, and so requires redescription.

Ricinuleids are unknown today in Asia, so the presence of high diversity of this order in Burmese amber is evidence for a different, perhaps wider, distribution in the mid-Cretaceous than today, and that the present-day ricinuleid fauna is relict and impoverished compared to that of the past. Some specimens in Burmese amber show aggregations of juveniles (Fig. 9D), a phenomenon which has only recently been described for extant ricinuleids (García et al. 2015).

Order Schizomida Petrunkevitch, 1945

The fossil record of this small group of arachnids is sparse. They have been described only from the so-called Onyx Marble of Arizona, a cave deposit dated at probably Pliocene (c. 2.58–5.33 Ma) (Petrunkevitch 1945; Pierce, 1951), and Dominican amber, which is probably Miocene (c. 5–23 Ma) in age (Krüger & Dunlop 2010). Wunderlich (2015a) mentioned specimens of this order in Burmese amber, and a few dozen specimens have been examined in Burmese amber by the present authors, but none has yet been formally described. The Burmese example figured here (Fig. 10A) is the oldest record of the order, the first record of schizomids from the Mesozoic, and it at least doubles the fossil record of the group. Schizomids inhabit soils, litter and caves mostly in tropical regions.

Order Scorpiones C.L. Koch, 1851

To date, 22 species of scorpion in nine genera have been described from Burmese amber, mainly by Lourenço and colleagues (Lourenço 2002, 2003, 2012, 2013, 2015a,b,c,d,e, 2016a,b; Lourenço & Beigel 2011, 2015; Lourenço & Velten 2015, 2016a,b,c) and most have been placed in extinct buthoid families: Palaeoburmesebuthidae Lourenço, 2015e (7 spp.), Chaerilobuthidae Lourenço & Beigel, 2011 (8 spp.), Palaeotrilineatidae Lourenço, 2012 (1 sp.), Sucinlourencoidae Rossi, 2015 (1 sp.), and one (Archaeoananteroides maderai Lourenço, 2016 in Lourenço & Velten 2016b) has been assigned tentatively to the extant Buthidae C.L. Koch, 1837. The other two specimens have been referred to the Chactoidea Pocock, 1893: Electrochaerilus buckleyi Santiago-Blay et al., 2004, placed by its describers in a new subfamily of the extant Chaerilidae Pocock, 1893; and Burmesescorpiops groehni Lourenço, 2016a, placed in the extinct family Palaeoeuscorpiidae Lourenço, 2003. Fig. 10B shows the holotype specimen of Betaburmesebuthus bellus Lourenço, 2016b. It was pointed out by Dunlop & Penney (2012) that the relationships of the Cretaceous fossil scorpions are in need of testing with cladistic methods.

Order Solifugae Sundevall, 1833

The fossil record of Solifugae is very poor. In the Paleozoic, a single, very poorly preserved specimen, *Protosolpuga carbonaria* Petrunkevitch, 1913, from the Carboniferous of Illinois, is referable to this order. Two species are known from

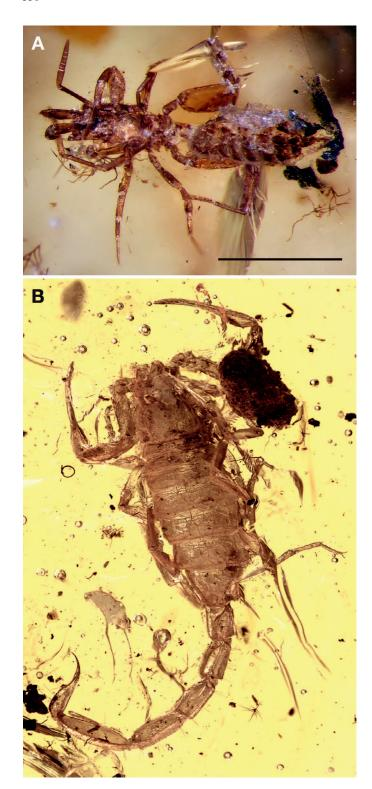


Figure 10.—Schizomida and Scorpiones in Burmese amber. A. Undescribed schizomid specimen, scale bar = 1 mm; B. Scorpion Betaburmesebuthus bellus Lourenço, 2016; specimen in the collection of the Museum of the Geological-Palaeontological Institut, University of Hamburg.

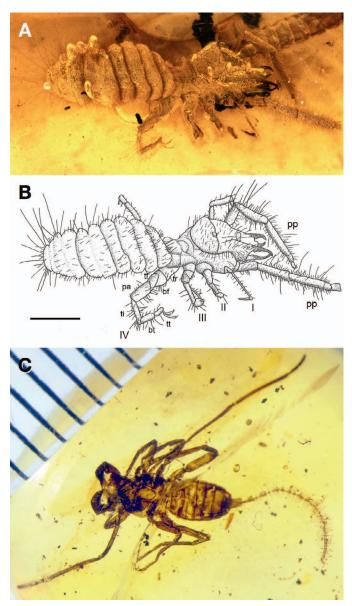


Figure 11.—Solifugae and Thelyphonida in Burmese amber. A. Solifuge *Cushingia* cf. *ellenbergeri* Dunlop et al., 2015, dorsolateral view; B. Same, explanatory drawing; bf basifemur, bt basitarsus, pa patella, pp pedipalp, tf telofemur, tt telotarsus, ti tibia, tr trochanter, legs numbered I–IV, scale bar = 1 mm (from Bartel et al. 2016); C. Undescribed specimen of thelyphonid *Mesothelyphonus parvus* Cai & Huang, 2017, with mm scale.

the Mesozoic: the Burmese amber one mentioned here, and one from the Cretaceous Crato Formation of Brazil (Selden & Shear 1996). Two species are known from Cenozoic ambers, from the Dominican Republic and the Baltic (Poinar & Santiago-Blay 1989; Dunlop et al. 2004, respectively). The single genus and species described from Burmese amber, *Cushingia ellenbergeri* Dunlop et al. 2015 (Fig. 11A, B) was not placed in a family, but it appears to have most characters in common with the living genus *Dinorhax*, which is the only extant species found in south-east Asia, and one of the few solifuges not associated with an arid environment (Dunlop et al. 2015; Bartel et al. 2016). Modern solifuges are associated

ORDER							
	MYANMAR	LEBANON	NEW JERSEY	SPAIN	CANADA	FRANCE	JORDAN
Acariformes	2			10	2	1	
Amblypygi	3						
Araneae	196	5	3	5	3	2	6
Opiliones	3						
Palpigradi	1						
Parasitiformes	4		1				
Pseudoscorpiones	3					1	
Ricinulei	8						
Schizomida	*						
Scorpiones	22	1				1	
Solifugae	1						
Thelyphonida	2						
TOTAL	244	6	4	15	5	5	6

Table 2.—Numbers of described species of arachnid orders recorded in Burmese amber compared to other major Cretaceous ambers with arachnids. * Schizomida are recorded herein but as yet undescribed. Data mainly from Dunlop et al. (2017), updated.

with arid environments, so their occurrence in ambers derived from humid forests in the Mesozoic and Cenozoic hints at broader habitat tolerances in the past.

Order Thelyphonida Latreille, 1804

Fossil thelyphonids preserved in rock are known from seven species in the Carboniferous of Europe and North America, and one from the Cretaceous of Brazil (Tetlie & Dunlop 2008; Selden et al. 2016b; Dunlop et al. 2017). Two genera and species of thelyphonid (Fig. 11C) are known from Burmese amber: Burmathelyphonia prima Wunderlich, 2015a and Mesothelyphonus parvus Cai & Huang, 2017. These are the only amber-preserved fossil thelyphonids known, and only the second and third species recorded from the Mesozoic. Thelyphonids are nocturnal hunters which inhabit tropical and subtropical areas of the world today; they are mainly found in forests but are also known from arid regions of the southern states of the USA. The order is absent from Europe and Australia, a single species occurs in Africa, but thelyphonids are common in south-east Asia and the Americas.

DISCUSSION

The first significant point emerging from this survey is that all living arachnid orders are found in Burmese amber. All arachnid orders in burmite have been formally described with exception of the Schizomida, for which this publication is the first to be figured. For Schizomida, Parasitiformes and Palpigradi, the Burmese amber records are the oldest for the group. The most abundant and diverse order recorded from Burmese amber is the Araneae, because there is a bias towards this group in the works of Wunderlich (2008a,b, 2011a, 2012b, 2015b, 2017b). However, it is likely that data for the acarine orders will surpass those of spiders when more work has been done. The diversity of Ricinulei seems extraordinary in comparison with the lack of records from other ambers, but some of this is erroneous (see above), and it is likely that these rarely collected arachnids will turn up elsewhere when more material comes to light (see Table 2). Burmese is the also the only amber to have produced Palpigradi; this, too, can be

explained by the sheer numbers of arachnid inclusions discovered in the burmite compared with other ambers.

Second, advancement in our knowledge of mid-Cretaceous arachnofaunas is greatly increased by the sheer numbers of specimens available, compared with Mesozoic occurrences known just a decade ago (Table 2). The abundance of recently described arachnid fossils in Burmese amber will provide a great deal of data to aid phylogenetic studies. The rapid growth in data from the Burmese amber, however, should not allow specimens from other Mesozoic ambers, such as New Jersey and Canadian, to be forgotten. Other Cretaceous ambers with arachnid inclusions exist, although the amber from Ethiopia, originally thought to be Cretaceous in age (Schmidt et al. 2010) has now been shown to be Cenozoic (Coty et al. 2016). Older ambers bearing arachnids come from the Lebanon (c. 130 Ma; Penney & Selden 2002; Penney 2003b; Wunderlich 2008b), Isle of Wight (c. 127 Ma: Selden 2002), Jordan (c. 125-140 Ma: Kaddumi 2007; Wunderlich 2008b, 2012b), sites in Burgos, Cantabria and Teruel, Spain (c. 110 Ma: Alonso et al. 2000; Arillo & Subías 2000, 2002; Penney 2006b; Peñalver et al. 2007; Najarro et al. 2009; Arillo et al. 2009, 2010, 2012, 2016; Saupe et al. 2012), and Charente-Maritime, France (c. 101 Ma: Néraudeau et al. 2002, 2008; Perrichot et al. 2007; Judson 2009; Judson & Makol 2009). Younger are: New Jersey (c. 92 Ma: Klompen & Grimaldi 2001; Penney 2002, 2004b; Wunderlich 2011a), Vendée, France (c. 90 Ma: Perrichot & Néraudeau 2014; Sidorchuk et al. 2015; Néraudeau et al. 2017), Taimyr, Russia (c. 85 Ma: Eskov & Wunderlich 1994), Alabama (c. 82 Ma: Bingham et al. 2008), and Canada (c. 78 Ma: McAlpine & Martin 1969; Schawaller 1991; Poinar et al. 1997; Penney 2004c, 2006a; Penney & Selden 2006; McKellar & Wolfe 2010). Stratigraphical charts of these arachnid-bearing amber deposits are provided in Peris et al. (2016, fig. 3) and Rasnitsyn et al. (2016,

Looking at the species present in the Burmese amber, and comparing them with their modern counterparts, it is clear that the amber represents a tropical forest environment. For example, ricinuleids are unknown outside the tropics, with the exception of Texas cavernicole habitats (Gertsch & Mulaik 1939). Among the spider families represented in Burmese amber, Tetrablemmidae and Ochyroceratidae are tropical in distribution and typically forest dwellers. Rasnitsyn (1996)

considered that the Burmese amber habit could not be tropical rainforest because of its lack of social insects (termites, bees, and ants). However, termites are known (e.g., Poinar 2009), as are eusocial insects (Yamamoto et al. 2016), and many insects and other biota found in Burmese amber are today restricted to tropical rainforests; e.g., 'passaloid' Coleoptera (Boucher et al. 2016). Grimaldi & Ross (in press) discussed other biota which suggest a tropical rainforest ecosystem, including: abundant liverworts, slime molds, ferns, angiosperms with tropical characteristics (e.g., leaves with drip tips), and onychophorans (Grimaldi et al. 2002; de Sena Oliveira et al. 2016). Burmese amber represents a unique window onto life in a tropical rainforest in the middle of the Cretaceous period, within which its abundant and diverse arachnofauna played a prominent ecological role.

ACKNOWLEDGMENTS

PAS thanks Zhipeng Zhao, Xiaodan Lin, and Chongchuang Deng (CNU, Beijing) for accompanying him to Shanghai and Chongqing to visit collections of Burmese amber. Diying Huang and Wilson Lourenço kindly gave their permission to use the pictures in Figs. 7A,B and 10B, respectively; Fig. 11A,B is reproduced from Bartel et al. (2016); all other photographs are by PAS. PAS thanks Jason Dunlop, Mark Harvey, Joanna Makol, Andrew Ross, and Jörg Wunderlich for discussions. This research is supported by the National Natural Science Foundation of China (No. 31672323, 41688103, 31230065), and Program for Changjiang Scholars and Innovative Research Team in University (17R75).

LITERATURE CITED

- Alonso, J., A. Arillo, E. Barrón, J.C. Corral, J.O. Grimalt, J.F. López, et al. 2000. A new fossil resin with biological inclusions in Lower Cretaceous deposits from Álava (northern Spain, Basque-Cantabrian Basin). Journal of Paleontology 74:158–178.
- Arillo, A. & L.S. Subías. 2000. A new fossil oribatid mite, Arachaeorchestes minguezae n. gen. n. sp. from Spanish Lower Cretaceous amber. Mitteilungen aus dem Geologisch-Paläontologischen Institut der Universität Hamburg 84:231–236.
- Arillo, A. & L.S. Subías. 2002. Second fossil oribatid mite from the Spanish Lower Cretaceous amber. *Eupterotegaeus bitranslamella*tus n. sp. (Acariformes, Oribatida, Cepheidae). Acarologia 42:403– 406
- Arillo, A., L.S. Subías & A. Sánchez-García. 2016. New species of fossil oribatid mites (Acariformes, Oribatida), from the Lower Cretaceous amber of Spain. Cretaceous Research 63:68–76.
- Arillo, A., L.S. Subías & U. Shtanchaeva. 2009. A new fossil species of oribatid mite, *Ametroproctus valeriae* sp. nov. (Acariformes, Oribatida, Ametroproctidae), from the Lower Cretaceous amber of San Just, Teruel Province, Spain. Cretaceous Research 30:322– 324.
- Arillo, A., L.S. Subías & U. Shtanchaeva. 2010. A new genus and species of oribatid mite, *Cretaceobodes martinezae* gen. et sp. nov. from the Lower Cretaceous amber of San Just (Teruel Province, Spain) (Acariformes, Oribatida, Otocepheidae). Paleontological Journal 44:287–290.
- Arillo, A., L.S. Subías & U. Shtanchaeva. 2012. A new species of fossil oribatid mite (Acariformes, Oribatida, Trhypochthoniidae) from the Lower Cretaceous amber of San Just (Teruel Province, Spain). Systematic & Applied Acarology 17:106–112.

- Bartel, C., J.A. Dunlop & T.L. Bird. 2016. The second camel spider (Arachnida, Solifugae) from Burmese amber. Arachnology 17:161–164.
- Berlese, A. 1899. Gli acari agrarii. Puntat II. Rivista di Patologia Vegetale, Padova 7:312–344.
- Bingham, P.S., C.E. Savrda, T.K. Knight & R.D. Lewis. 2008. Character and genesis of the Ingersoll Shale, a compact continental Fossil-Lagerstatte, Upper Cretaceous Eutaw Formation, eastern Alabama. PALAIOS 23:391–401.
- Blackwall, J. 1841. The difference in the number of eyes with which spiders are provided proposed as the basis of their distribution into tribes; with descriptions of newly discovered species and the characters of a new family and three new genera of spiders. Transactions of the Linnean Society of London 18:601–670.
- Blackwall, J. 1862. Descriptions of newly-discovered spiders from the island of Madeira. Annals and Magazine of Natural History (series 3) 9:370–382.
- Bochkov, A. & E. Sidorchuk. 2016. A new Eocene free-living cheyletid mite from Baltic amber. Acta Palaeontologica Polonica 61:1–6.
- Boucher, S., M. Bai, B. Wang, W. Zhang & X. Yang. 2016. †Passalopalpidae, a new family from the Cretaceous Burmese amber, as the possible sister group of Passalidae Leach (Coleoptera: Scarabaeoidea). Cretaceous Research 64:67–78.
- Bradley, W.H. 1931. Origin and microfossils of the oil shale of the Green River formation of Colorado and Utah. US Geological Survey Professional Paper 168:i–v & 1–58.
- Broly, P., S. Maillet & A.J. Ross. 2015. The first terrestrial isopod (Crustacea: Isopoda: Oniscidea) from Cretaceous Burmese amber of Myanmar. Cretaceous Research 55:220–228.
- Buckland, W. 1837. The Bridgewater treatises on the power, wisdom and goodness of God as manifested in the creation. Treatise VI. Geology and mineralogy with reference to natural theology, second edition. London, W. Pickering.
- Cai, C. & D. Huang. 2017. A new genus of whip-scorpions in Upper Cretaceous Burmese amber: Earliest fossil record of the extant subfamily Thelyphoninae (Arachnida: Thelyphonida: Thelyphonidae). Cretaceous Research 69:100–105.
- Chamberlin, J.C. 1930. A synoptic classification of the false scorpions or chela-spinners, with a report on a cosmopolitan collection of the same. Part II. The Diplosphyronida (Arachnida-Chelonethida). Annals and Magazine of Natural History (series 10) 5:1–48, 585–620.
- Chhibber, H.L. 1934. The Mineral Resources of Burma. MacMillan, New York.
- Chitimia-Dobler, L., B.C. de Araujo, B. Ruthensteiner, T. Pfeffer & J. A. Dunlop. 2017. Amblyomma birmitum a new species of hard tick in Burmese amber. Parasitology 113:1–8.
- Clerck, C. 1757. Svenska spindlar, uti sina hufvud-slågter indelte samt under några och sextio särskildte arter beskrefne och med illuminerade gurer uplyste. L. Salvii, Stockholm.
- Cockerell, T.D.A. 1917a. Arthropods in Burmese amber. American Journal of Science (series 4) 44:360–368.
- Cockerell, T.D.A. 1917b. Arthropods in Burmese amber. Psyche 24:40–45.
- Cockerell, T.D.A. 1920. Fossil arthropods in the British Museum.—I. Annals and Magazine of Natural History (series 9) 5:273–279.
- Coddington, J.A. & H.W. Levi. 1991. Systematics and evolution of spiders (Araneae). Annual Review of Ecology and Systematics 22:565–592.
- Cokendolpher, J.C. & G.O. Poinar. 1992. Tertiary harvestmen from Dominican Republic amber (Arachnida: Opiliones: Phalangodidae). Bulletin of the British Arachnological Society 9:53–56.
- Coty, D., M. Lebon & A. Nel. 2016. When phylogeny meets geology and chemistry: doubts on the dating of Ethiopian amber. Annales de la Société Entomologique de France 52:161–166.

- Cruickshank, R.D. & K. Ko. 2003. Geology of an amber locality in the Hukawng Valley, northern Myanmar. Journal of Asian Earth Sciences 21:441–455.
- Daday, E. 1889. A Magyar nemzeti Muzeum àlskorpiónak áttekintése. Természetrajzi Füzetek 11:111–136, 165–192.
- Deeleman-Reinhold, C.L. 1995. The Ochyroceratidae of the Indo-Pacific region (Araneae). Raffles Bulletin of Zoology Supplement 2:1–103
- Delclòs, X., A. Nel, D. Azar, G. Bechly, J.A. Dunlop, M.S. Engel et al. 2008. The enigmatic Mesozoic insect taxon Chresmodidae (Polyneoptera): New palaeobiological and phylogenetic data, with the description of a new species from the Lower Cretaceous of Brazil. Neues Jahrbuch für Geologie und Paläontologie Abhandlungen 247:353–381.
- Dimitrov, D., L.R. Benavides, M.A. Arnedo, G. Giribet, C.E. Griswold, N. Scharff et al. 2017. Rounding up the usual suspects: a standard target-gene approach for resolving the interfamilial phylogenetic relationships of ecribellate orb-weaving spiders with a new family-rank classification (Araneae, Araneoidea). Cladistics 33:221–250
- Dunlop, J.A. & L.F. de Oliveira Bernardi. 2014. An opilioacarid mite in Cretaceous Burmese amber. Naturwissenschaften 101:759–763.
- Dunlop, J.A. & G. Giribet. 2003. The first fossil cyphophthalmid (Arachnida, Opiliones) from Bitterfeld amber, Germany. Journal of Arachnology 31:371–378.
- Dunlop, J.A. & D.M. Martill. 2002. The first whipspider (Arachnida: Amblypygi) and three new whipscorpions (Arachnida: Thelyphonida) from the Lower Cretaceous Crato Formation of Brazil. Transactions of the Royal Society of Edinburgh, Earth Sciences 92:325–334.
- Dunlop, J.A. & P.G. Mitov. 2011. The first fossil cyphophthalmid harvestman from Baltic amber. Arachnologische Mitteilungen 40:47–54.
- Dunlop, J.A. & D. Penney. 2012. Fossil Arachnids. Siri Scientific Press, Manchester, UK.
- Dunlop, J.A., T.L. Bird, J.O. Brookhart & G. Bechly. 2015. A camel spider from Cretaceous Burmese amber. Cretaceous Research 56:265–273.
- Dunlop, J.A., D. Penney & D. Jekel. 2017. A summary list of fossil spiders and their relatives. In: World Spider Catalog, version 18.0. Natural History Museum Bern, online at http://wsc.nmbe.ch
- Dunlop, J.A., P.A. Selden & G. Giribet. 2016. Penis morphology in a Burmese amber harvestman. The Science of Nature 103(11):1–5.
- Dunlop, J.A., C. Sempf & J. Wunderlich. 2010. A new opilioacarid mite in Baltic amber. Pp. 59–70. *In* European Arachnology 2008.
 (W. Nentwig, M. Schmidt-Entling, C. Kropf, eds.). Natural History Museum, Bern.
- Dunlop, J.A., J. Wunderlich & G.O. Poinar. 2004. The first fossil opilioacariform mite (Acari: Opilioacariformes) and the first Baltic amber camel spider (Solifugae). Transactions of the Royal Society of Edinburgh: Earth Sciences 94:261–273.
- Ellingsen, E. 1906. Report on the pseudoscorpions of the Guinea Coast (Africa) collected by Leonardo Fae. Annali del Museo Civico de Storia Naturale di Genova (serie 3) 2:243–265.
- Engel, M.S. & D.A. Grimaldi. 2014. Whipspiders (Arachnida: Amblypygi) in amber from the Early Eocene and mid-Cretaceous, including maternal care. Novitates Paleoentomologicae 9:1–17.
- Engel, M.S., L.C.V. Breitkreuz, C. Cai, M. Alvarado, D. Azar & D. Huang. 2016. The first Mesozoic microwhip scorpion (Palpigradi): a new genus and species in mid-Cretaceous amber from Myanmar. The Science of Nature 103(19):1–7.
- Eskov, K.Y. & J. Wunderlich. 1994. On the spiders from Taimyr ambers, Siberia, with the description of a new family and with general notes on the spiders from the Cretaceous resins. Beiträge zur Araneologie 4:95–107.
- Fage, L. 1912. Études sur les araignées cavernicoles. I. Revision des

- Ochyroceratidae (n. fam.). Biospelogica, XXV. Archives de Zoologie expérimentale et générale 10:97–162.
- García, L.F., E. Torrado-León, G. Talarico & A.V. Peretti. 2015. First characterization of the behavioral repertory in a ricinuleid: Cryptocellus narino Platnick & Paz 1979 (Arachnida, Ricinulei, Ricinoididae). Journal of Insect Behavior 28:447–459.
- Gertsch, W.J. & S. Mulaik. 1939. Report on a new ricinuleid from Texas. American Museum Novitates 1037:1-5.
- Giribet, G. & J.A. Dunlop. 2005. First identifiable Mesozoic harvestman (Opiliones: Dyspnoi) from Cretaceous Burmese amber. Proceedings of the Royal Society of London B 272:1007– 1013.
- Giribet, G., E. McIntyre, E. Christian & L. Espinasa. 2014. The first phylogenetic analysis of Palpigradi (Arachnida)—the most enigmatic arthropod order. Invertebrate Systematics 28:350–360.
- Giribet, G., P.P. Sharma, L.R. Benavides, S.L. Boyer, R.M. Clouse, B.L. de Bivort et al. 2012. Evolutionary and biogeographical history of an ancient and global group of arachnids (Arachnida: Opiliones: Cyphophthalmi) with a new taxonomic arrangement. Biological Journal of the Linnean Society 105:92–130.
- Grimaldi, D.A. & A.J. Ross. In press. Extraordinary Lagerstätten in amber, with particular reference to the Cretaceous of Myanmar. *In* Major Lagerstätten of the world. (N. Fraser & H.-D. Sues, eds.). Dunedin Press, Edinburgh.
- Grimaldi, D.A., M.S. Engel & P.C. Nascimbene. 2002. Fossiliferous Cretaceous amber from Myanmar (Burma): its rediscovery, biotic diversity, and paleontological significance. American Museum Novitates 3361:1–71.
- Griswold, C.E., J.A. Coddington, G. Hormiga & N. Scharff. 1998. Phylogeny of the orb-web building spiders (Araneae, Orbiculariae: Deinopoidea, Araneoidea). Zoological Journal of the Linnean Society 123:1–99.
- Haase, E. 1890. Beitrag zur Kenntniss der fossilen Arachniden. Zeitschrift der Deutsche Geologische Gesellschaft 1890:629–657.
- Hansen, H.J. 1894. Arthrogastra Danica: en monographisk fremstilling af de i Danmark levende Meiere og Mosskorpioner med bidrag til sidstnævnte underordens systematic. Naturhistorisk Tidsskrift (series 3) 14:491–554.
- Hansen, H.J. & W. Sørensen. 1904. On Two Orders of Arachnida. Cambridge University Press, Cambridge.
- Heine, C. & R. Müller. 2005. Late Jurassic rifting along the Australian North West Shelf: margin geometry and spreading ridge configuration. Australian Journal of Earth Sciences 52:27–39.
- Henderickx, H. & M. Boone. 2016. The basal pseudoscorpion family Feaellidae Ellingsen, 1906 walks the Earth for 98.000.000 years: a new fossil genus has been found in Cretaceous Burmese amber (Pseudoscorpiones: Feaellidae). Entomo-Info 27:7–12.
- Judson, M.L.I. 1997. Catalogue of the pseudoscorpion types (Arachnida: Chelonethi) in the Natural History Museum, London. Occasional Papers on Systematic Entomology 11:1–54.
- Judson, M.L.I. 2000. Electrobisium acutum Cockerell, a cheiridiid pseudoscorpion from Burmese amber, with remarks on the validity of the Cheiridioidea (Arachnida, Chelonethi). Bulletin of the Natural History Museum London (Geology) 56:79–83.
- Judson, M.L.I. 2009. Cheliferoid pseudoscorpions (Arachnida, Chelonethi) from the Lower Cretaceous of France. Geodiversitas 31:61-71.
- Judson M.L.I. 2017. A new subfamily of Feaellidae (Arachnida, Chelonethi, Feaelloidea) from Southeast Asia. Zootaxa 4258:1–33.
- Judson, M.L.I. & J. Makol. 2009. A mite of the family Tanaupodidae (Arachnida, Acari, Parasitengona) from the Lower Cretaceous of France. Geodiversitas 31:41–47.
- Kaddumi, H.F. 2007. Amber of Jordan: the oldest prehistoric insects in fossilized resin. Second edition. Eternal River Museum of Natural History, Amman, Jordan.
- Kania, I., B. Wang & J. Szwedo. 2015. Dicranoptycha Osten Sacken,

- 1860 (Diptera, Limoniidae) from the earliest Cenomanian Burmese amber. Cretaceous Research 52:522–530.
- Khaustov, A.A. & G.O. Poinar. 2010. *Protoresinacarus brevipedis* gen. n., sp. n. from Early Cretaceous Burmese amber: the first fossil record of mites of the family Resinacaridae (Acari: Heterostigmata: Pyemotoidea). Historical Biology 23:219–222.
- Klompen, H. & D.A. Grimaldi. 2001. First Mesozoic record of a parasitiform mite: a larval argasid tick in Cretaceous amber (Acari: Ixodida: Argasidae). Annals of the Entomological Society of America 94:10–15.
- Koch, C.L. 1837. Uebersicht des Arachnidensystems 1. C. H. Zeh'sche Buchhandlung, Nürnberg.
- Koch, C.L. 1844. Systematische Übersicht über die Ordnung der Zecken. Archiv für Naturgeschichte 10:217–239.
- Koch, C.L. 1851. Übersicht des Arachnidensystems 5. C. H. Zeh'sche Buchhandlung, Nürnberg.
- Koch, C.L. & G.C. Berendt. 1854. Die im Bernstein befindlichen Myriapoden, Arachniden und Apteren der Vorwelt. In Die in Bernstein befindlichen organischen Reste der Vorwelt gesammelt in Verbindung mit mehreren bearbeitetet und herausgegeben 1. (Berendt, G.C., ed.). Nicolai, Berlin.
- Koch, L. 1873. Übersichtliche Darstellung der europäischen Chernetiden (Pseudoscorpione). Bauer und Raspe, Nürnberg.
- Krüger, J. & J.A. Dunlop. 2010. Schizomids (Arachnida: Schizomida) from Dominican Republic amber. Alavesia 3:43–53.
- Kury, A.B. 2007. Epedanidae Sørensen, 1886. Pp. 188–191. In Harvestmen: The Biology of Opiliones. (R. Pinto-da-Rocha, G. Machado & G. Giribet, eds.). Harvard University Press, Cambridge, MA.
- Latreille, P.A. 1796. Précis de characters génériques des insects, disposés dans un ordre naturel. Prévot, Paris.
- Latreille, P.A. 1804. Histoire naturelle, générale et particulière, des crustacés et des insectes, volume 7. F. Dufart, Paris:144–305.
- Latreille, P.A. 1817. Les Crustacés, les Arachnides et les Insectes. *In* Le Règne Animal distribué d'après son organisation, pour servir de base à l'histoire naturelle des animaux et d'introduction à l'anatomie comparée, 1st edition, volume III. Deterville, Paris.
- Laufer B. 1907. Historical jottings on amber in Asia. Memoirs of the American Anthropological Association 1:211–244.
- Leach, W.E. 1815. A tabular view of the external characters of four classes of animals which Linné arranged under Insecta; with the distribution of the genera composing three of these classes into orders, and descriptions of several new genera and species. Transactions of the Linnean Society of London 11:306–400.
- Lourenço, W.R. 2002. The first scorpion fossil from the Cretaceous amber of Myanmar (Burma). New implications for the phylogeny of Buthoidea. Comptes Rendus Palevol 1:97–101.
- Lourenço, W.R. 2003. The first scorpion fossil from the Cretaceous amber of France. New implications for the phylogeny of Chactoidea. Compte Rendu Palevol 2:213–219.
- Lourenço, W.R. 2012. About the scorpion fossils from the Cretaceous amber of Myanmar (Burma) with the descriptions of a new family, genus and species. Acta Biológica Paranaense 41:75–87.
- Lourenço, W.R. 2013. A new species of *Chaerilobuthus* Lourenço & Beigel, 2011 from Cretaceous Burmese amber (Scorpiones: Chaerilobuthidae). Acta Biológica Paranaense 42:1–5.
- Lourenço, W.R. 2015a. New contribution to the knowledge of Cretaceous amber scorpions: descriptions of two new species of Betaburmesebuthus Lourenço, 2015 (Scorpiones: Archaeobuthidae: Palaeoburmesebuthinae). Rivista Aracnologica Italiana 3:27–36.
- Lourenço, W.R. 2015b. An unusual new species of Chaerilobuthus Lourenço & Beigel, 2011 (Scorpiones: Chaerilobuthidae) from the Cretaceous amber of Myanmar (Burma). Rivista Aracnologica Italiana 5:44–48.
- Lourenço, W.R. 2015c. New contribution to the knowledge of Cretaceous Burmese amber scorpions: descriptions of two new

- species of *Betaburmesebuthus* Lourenço, 2015 (Scorpiones: Archae-obuthidae: Palaeoburmesebuthinae). Rivista Arachnologica Italiana 1:27–36.
- Lourenço, W. 2015d. A new subfamily, genus and species of fossil scorpions from Cretaceous Burmese amber (Scorpiones: Palaeoeuscorpiidae). Beiträge zur Araneologie 9:457–464.
- Lourenço, W. 2015e. Clarification of the familial status of the genus *Palaeoburmesebuthus* Lourenço, 2002 from Cretaceous Burmese amber (Scorpiones: Archaeobuthidae: Palaeoburmesebuthinae). Beiträge zur Araneologie 9:465–475.
- Lourenço, W.R. 2016a. A new genus and three new species of scorpions from Cretaceous Burmese amber (Scorpiones: Chaerilobuthidae: Palaeoeuscorpiidae). Arthropoda Selecta 25:67–74.
- Lourenço, W.R. 2016b. A preliminary synopsis on amber scorpions with special reference to Burmite species: an extraordinary development of our knowledge in only 20 years. ZooKeys 600:75–87.
- Lourenço, W.R. & A. Beigel. 2011. A new scorpion fossil from the Cretaceous amber of Myanmar (Burma). New phylogenetic implications. Comptes Rendus Palevol 10:635–639.
- Lourenço, W.R. & A. Beigel. 2015. A new genus and species of Palaeoburmesebuthinae Lourenço, 2015 (Scorpiones: Archaeobuthidae) from Cretaceous amber of Myanmar. Beiträge zur Araneologie 9:476–480.
- Lourenço, W.R. & J. Velten. 2015 Another new species of *Chaerilobuthus* Lourenço & Beigel, 2011 (Scorpiones: Chaerilobuthidae) from the Cretaceous amber of Myanmar (Burma). Rivista Aracnologica Italiana 5:2–8.
- Lourenço, W. R. & J. Velten. 2016a. One more new species of Betaburmesebuthus Lourenço, 2015 (Scorpiones: Palaeoburmesebuthinae) from Cretaceous burmite. Arachnida. Rivista Aracnologica Italiana 6:4–11.
- Lourenço, W.R. & J. Velten. 2016b. A new genus and species of fossil scorpion from Burmese Cretaceous amber (Scorpiones: Buthoidea: Buthidae). Rivista Aracnologica Italiana 10:2–9.
- Lourenço, W.R. & J. Velten. 2016c. A sixth new species of Cretaceous Burmese amber scorpion of the genus *Betaburmesebuthus* Lourenço, 2015 (Scorpiones: Palaeoburmesebuthidae). Rivista Aracnologica Italiana 10:10–17.
- Mahunka, S. 1975. Neue und auf Insekten lebende Milben aus Australien und Neu-Guinea (Acari: Acarida, Tarsonemida). Annales Historico-Naturales Musei Nationalis Hungarici 67:317–325
- McAlpine, J.F. & J.E.H. Martin. 1969. Canadian amber a paleontological treasure chest. Canadian Entomologist 101:819–838.
- McKellar, R.C. & A.P. Wolfe. 2010. Canadian amber. Pp. 96–113. *In* Biodiversity of Fossils in Amber from the Major World Deposits. (D. Penney, ed.). Siri Scientific Press, Manchester, UK.
- Metcalfe, I. 2013. Gondwana dispersion and Asian accretion: tectonic and palaeogeographic evolution of eastern Tethys. Journal of Asian Earth Sciences 66:1–33.
- Murienne, J., M.S. Harvey & G. Giribet. 2008. First molecular phylogeny of the major clades of Pseudoscorpiones (Arthropoda: Chelicerata). Molecular Phylogenetics and Evolution 49:170–184.
- Najarro, M., E. Peñalver, I. Rosales, R. Pérez-de la Fuente, V. Daviero-Gomez, B. Gomez et al. 2009. Unusual concentration of Early Albian arthropod-bearing amber in the Basque-Cantabrian Basin (El Soplao, Cantabria, Northern Spain): Palaeoenvironmental and palaeobiological implications. Geologica Acta 7:363–387.
- Néraudeau, D., V. Perrichot, D.J. Batten, A. Boura, V. Girard, L. Jeanneau et al. 2017. Upper Cretaceous amber from Vendée, north-western France: Age dating and geological, chemical, and palaeontological characteristics. Cretaceous Research 70:77–95.
- Néraudeau, D., V. Perrichot, J-P. Colin, V. Girard, B. Gomez, F. Guillocheau et al. 2008. A new amber deposit from the Cretaceous

- (uppermost Albian-lowermost Cenomanian) of southwestern France. Cretaceous Research 29:925–929.
- Néraudeau, D., V. Perrichot, J. Dejax, E. Masure, A. Nel, M. Philippe et al. 2002. A new fossil locality with insects in amber and plants (likely Uppermost Albian): Archingeay (Charente-Maritime, France). Geobios 35:233–240.
- Noetling, F. 1893. On the occurrence of Burmite, a new fossil resin from Upper Burma. Records of the Geological Survey of India 26:31–40.
- Oudemans, A.C. 1909. Über die bis jetzt genauer bekannten Thrombidium-larven und über eine neue Klassifikation der Prostigmata. Tijdschrift voor Entomologie 52:19–61.
- Oudemans, A.C. 1937. Kritisch historich overzicht der acarologie door Dr. A. C. Oudemans. Pp. 2737–3379. In Derde Gedeelte 1805–1850, Band G, Algemeen register. E.J. Brill, Leiden.
- Peñalver, E., X. Delclòs & C. Soriano. 2007. A new rich amber outcrop with palaeobiological inclusions in the Lower Cretaceous of Spain. Cretaceous Research 28:791–802.
- Penney, D. 2002. Spiders in Upper Cretaceous amber from New Jersey (Arthropoda: Araneae). Palaeontology 45:709–724.
- Penney, D. 2003a. Afrarchaea grimaldii, a new species of Archaeidae (Araneae) in Cretaceous Burmese amber. Journal of Arachnology 31:122–130.
- Penney, D. 2003b. A new deinopoid spider from Cretaceous Lebanese amber. Acta Palaeontologica Polonica 48:569–574.
- Penney, D. 2004a. A new genus and species of Pisauridae (Araneae) in Cretaceous Burmese amber. Journal of Systematic Palaeontology 2:141–145.
- Penney, D. 2004b. New spiders in Upper Cretaceous amber from New Jersey in the American Museum of Natural History (Arthropoda: Araneae). Palaeontology 47:367–375.
- Penney, D. 2004c. Cretaceous Canadian amber spider and the palpimanoidean nature of lagonomegopids. Acta Palaeontologica Polonica 49:579–584.
- Penney, D. 2005. The fossil spider family Lagonomegopidae in Cretaceous ambers with descriptions of a new genus and species from Myanmar. Journal of Arachnology 33:439–444.
- Penney, D. 2006a. Fossil oonopid spiders in Cretaceous ambers from Canada and Myanmar. Palaeontology 49:229–235.
- Penney, D. 2006b. The oldest lagonomegopid spider, a new species in Lower Cretaceous amber from Álava, Spain. Geologica Acta 4:377.
- Penney, D. 2013. Predatory behaviour of Cretaceous social orbweaving spiders: comment. Historical Biology 26:132–134.
- Penney, D. 2014. A fossil ray spider (Araneae: Theridiosomatidae) in Cretaceous amber from Vendée, France. Paleontological Contributions 10:5–8
- Penney, D. & P.A. Selden. 2002. The oldest linyphiid spider, in Lower Cretaceous Lebanese amber (Araneae, Linyphiidae, Linyphiinae). Journal of Arachnology 30:487–493.
- Penney, D. & P.A. Selden. 2006. First fossil Huttoniidae (Arthropoda: Chelicerata: Araneae) in late Cretaceous Canadian amber. Cretaceous Research 27:442–446.
- Peris, D., E. Ruzzier, V. Perrichot & X. Delclòs. 2016. Evolutionary and paleobiological implications of Coleoptera (Insecta) from Tethyan-influenced Cretaceous ambers. Geoscience Frontiers 7:695–706.
- Perrichot, V., D. Néraudeau, A. Nel & G. de Ploeg. 2007. A reassessment of the Cretaceous amber deposits from France and their palaeontological significance. African Invertebrates 48:213–227
- Perrichot, V. & D. Néraudeau. 2014. Introduction to thematic volume 'Fossil arthropods in Late Cretaceous Vendean amber (Northwestern France)'. Paleontological Contributions 10:1–4.
- Petrunkevitch, A.I. 1913. A monograph of the terrestrial Palaeozoic

- Arachnida of North America. Transactions of the Connecticut Academy of Arts and Sciences 18:1–137.
- Petrunkevitch, A.I. 1942. A study of amber spiders. Transactions of the Connecticut Academy of Arts and Sciences 34:119–464.
- Petrunkevitch, A.I. 1945. *Calcitro fisheri*. A new fossil arachnid. American Journal of Science 243:320–329.
- Petrunkevitch, A.I. 1955. Arachnida. Pp. 42–162. *In* Treatise on Invertebrate Paleontology, Part P, Arthropoda 2. (R.C. Moore, ed.). Geological Society of America, Boulder, and University of Kansas Press, Lawrence, KS.
- Pickard-Cambridge, O. 1871. Arachnida. The Zoological Record 7:207–224.
- Pickard-Cambridge, O. 1873. On some new genera and species of Araneida. Proceedings of the Zoological Society of London 41:112–129, pls. XII–XIV.
- Pierce, W.D. 1951. Fossil arthropods from onyx-marble. Bulletin of the Southern Californian Academy of Sciences 50:34–49.
- Pocock, R.I. 1892. *Liphistius* and its bearing upon the classification of spiders. Annals and Magazine of Natural History (series 6) 10:306–314
- Pocock, R. I. 1893. Notes on the classification of scorpions, followed by some observations on synonymy, with descriptions of new genera and species. Annals and Magazine of Natural History (series 6) 12:303–330.
- Poinar, G.O. 2008. *Palaeosiro burmanicum* n. gen., n. sp., a fossil Cyphophthalmi (Arachnida: Opiliones: Sironidae) in Early Cretaceous Burmese amber. Advances in Arachnology and Developmental Biology. Papers Dedicated to Prof. Dr. Božidar Ćurčić. Institute of Zoology, Belgrade, Monographs 12:267–274.
- Poinar, G.O. 2009. Description of an early Cretaceous termite (Isoptera: Kalotermitidae) and its associated intestinal protozoa, with comments on their co-evolution. Parasites and Vectors 2:12–17
- Poinar, G.O. 2015. Rickettsial-like cells in the Cretaceous tick, Cornupalpatum burmanicum (Ixodida: Ixodidae). Cretaceous Research 52:623–627.
- Poinar, G.O. & A.E. Brown. 2003. A new genus of hard ticks in Cretaceous Burmese amber (Acari: Ixodida: Ixodidae). Systematic Parasitology 54:199–205.
- Poinar, G.O. & R. Buckley. 2008. Compluriscutula vetulum (Acari: Ixodida: Ixodidae), a new genus and new species of hard tick from lower Cretaceous Burmese amber. Proceedings of the Entomological Society of Washington 110:445–450.
- Poinar, G.O. & R. Buckley. 2011. *Doratomantispa burmanica* n. gen., n. sp. (Neuroptera: Mantispidae), a new genus of mantidflies in Burmese amber. Historical Biology 23:169–176.
- Poinar, G.O. & R. Buckley. 2012. Predatory behaviour of the social orb-weaver spider, *Geratonephila burmanica* n. gen., n. sp. (Araneae: Nephilidae) with its wasp prey, *Cascoscelio incassus* n. gen., n. sp. (Hymenoptera: Platygastridae) in Early Cretaceous Burmese amber. Historical Biology 24:519–525.
- Poinar, G.O. & R. Buckley. 2013. Predatory behaviour of Cretaceous social orb-weaving spiders: response to Penney. Historical Biology 26:135–136.
- Poinar, G.O. & J.A. Santiago-Blay. 1989. A fossil solpugid, Happlodontus proterus, new genus, new species (Arachnida: Solpugida) from Dominican amber. Journal of the New York Entomological Society 97:125–132.
- Poinar, G.O., R. Buckley & A.E. Brown. 2008. The secrets of burmite amber. Mid-America Paleontological Society Digest 20:21–29.
- Poinar, G., G.W. Krantz, A.J. Boucot & T.M. Pike. 1997. A unique Mesozoic parasitic association. Naturwissenschaften 84:321–322.
- Poinar, G., J.B. Lambert & Y. Wu. 2007. Araucarian source of fossiliferous Burmese amber: spectroscopic and anatomical evidence. Journal of the Botanical Research Institute of Texas 1:449– 455.

- Rasnitsyn, A. P. 1996. Conceptual issues in phylogeny, taxonomy, and nomenclature. Contributions in Zoology 66:3–41.
- Rasnitsyn, A.P. & A.J. Ross. 2000. A preliminary list of arthropod families present in the Burmese amber collection at The Natural History Museum, London. Bulletin of the Natural History Museum London (Geology) 56:21–24.
- Rasnitsyn, A.P., A.S. Bashkuev, D.S. Kopylov, E.D. Lukashevich, A.G. Ponomarenko, Y.A. Popov et al. 2016. Sequence and scale of changes in the terrestrial biota during the Cretaceous (based on materials from fossil resins). Cretaceous Research 61:234–255.
- Reuter, E. 1909. Zur Morphologie und Ontogenie der Acariden mit besonderen Berücksichtigung von *Pediculopsis graminum* (E. Reut.). Acta Societatis Scientiarum Fennicae 36:1–288, pls. I–VI.
- Roewer, C-F. 1923. Die Weberknechte der Erde. Systematische Bearbeitung der bisher bekannten Opiliones. Gustav Fischer, Jena.
- Ross, A.J. 1998. Amber: the Natural Time Capsule. The Natural History Museum, London.
- Ross, A.J. 2017. Burmese (Myanmar) amber taxa, on-line checklist v.2017.2. online at www.nms.ac.uk/explore/stories/natural-world/ burmese-amber/
- Ross, A.J., C. Mellish, P.V. York & B. Crighton. 2010. Burmese amber. Pp. 208–235. *In* Biodiversity of Fossils in Amber from the Major World Deposits. Siri Scientific Press, Manchester, UK.
- Ross, A.J. & P.V. York. 2000. A list of type and figured specimens of insects and other inclusions in Burmese amber. Bulletin of the Natural History Museum London (Geology) 56:11–20.
- Rossi, A. 2015. A new family, genus and species of scorpion from burmite of Myanmar (Scorpiones: Sucinlourencoidae). Rivista Aracnologica Italiana 1:3–21.
- Rowland, J.M. & W.D. Sissom. 1980. Report on a fossil palpigrade from the Tertiary of Arizona, and a review of the morphology and systematics of the order (Arachnida: Palpigradida). Journal of Arachnology 8:69–86.
- Saupe, E.E., R. Pérez de la Fuente, P.A. Selden, X. Delclòs, P. Tafforeau & C. Soriano. 2012. New *Orchestina* Simon, 1882 (Araneae: Oonopidae) from Cretaceous ambers of Spain and France: first spiders imaged using phase-contrast X-ray synchrotron microtomography. Palaeontology 55:127–143.
- Sahni, M.R. & V.V. Sastri. 1957. A monograph of the orbitolines found in the Indian continent (Chitral, Gilgit, Kashmir), Tibet and Burma, with observations on the age of the associated volcanic series. Palaeontologia Indica 33(3):1–50; pls. 1–6.
- Santiago-Blay, J.A., V. Fet, M.E. Soleglad & S.R. Anderson. 2004. A new genus and subfamily of scorpions from Lower Cretaceous Burmese amber (Scorpiones: Chaerilidae). Revista Ibérica de Aracnología 9:3–14.
- Schawaller, W. 1991. The first Mesozoic pseudoscorpion, from Cretaceous Canadian amber. Palaeontology 34:971–976.
- Schmidt, A. R., V. Perrichot, M. Svojtka, K.B. Anderson, K.H. Belete, R. Bussert et al. 2010. Cretaceous African life captured in amber. Proceedings of the National Academy of Sciences of the USA 107:7329–7334.
- Selden, P.A. 2002. First British Mesozoic spider, from Cretaceous amber of the Isle of Wight, southern England. Palaeontology 45:973–983.
- Selden, P.A. 2010. A theridiosomatid spider from the Early Cretaceous of Russia. Bulletin of the British Arachnological Society 15:69–78.
- Selden, P.A. & D. Penney. 2010. Fossil spiders. Biological Reviews 85:171-206
- Selden, P.A. & W.A. Shear. 1996. The first Mesozoic Solifugae (Arachnida), from the Cretaceous of Brazil, and a redescription of the Palaeozoic solifuge. Palaeontology 39:583–604.
- Selden, P.A., J.A. Dunlop, G. Giribet, W. Zhang & D. Ren. 2016a. The oldest armoured harvestman (Arachnida: Opiliones: Lania-

- tores), from Upper Cretaceous Myanmar amber. Cretaceous Research 65:206–212.
- Selden P.A., J.A. Dunlop & L. Simonetto. 2016b. A fossil whip-scorpion (Arachnida: Thelyphonida) from the Upper Carboniferous of the Carnic Alps (Friuli, NE Italy). Rivista Italiana di Paleontologia e Stratigrafia 122:7–12.
- Selden, P.A., C. Shih & D. Ren. 2013. A giant spider from the Jurassic of China reveals greater diversity of the orbicularian stem group. Naturwissenschaften 100:1171–1181.
- Selden, P. A., W. Zhang & D. Ren. 2016c. A bizarre armoured spider (Araneae: Tetrablemmidae) from Upper Cretaceous Myanmar amber. Cretaceous Research 66:129–135.
- Semedo, A. 1643. Relatione della grande monarchia della Cina. Hermann Scheus, Rome.
- Semedo, A. 1655. The History of that Great and Renowned Monarchy of China. John Crook, London. [English version of Semedo 1643].
- de Sena Oliveira, I., M. Bai, H. Jahn, V. Gross, C. Martin, J.U. Hammel et al. 2016. Earliest onychophoran in amber reveals Gondwanan migration patterns. Current Biology 26:2594–2601.
- Seton, M., R.D. Müller, S. Zahirovic, C. Gaina, T. Torsvik, G. Shephard et al. 2012. Global continental and ocean basin reconstructions since 200 Ma. Earth Science Reviews 113:212–270.
- Sharma, P.P. & G. Giribet. 2014. A revised dated phylogeny of the arachnid order Opiliones. Frontiers in Genetics 5(255):1–13.
- Shear, W.A. & J.G. Warfel. 2016. The harvestman genus *Taracus* Simon 1879, and the new genus *Oskoron* (Opiliones: Ischyropsalidoidea: Taracidae). Zootaxa 4180:1–71.
- Shi, G.H., D.A. Grimaldi, G.E. Harlow, J. Wang, J. Wang, M.C. Yang et al. 2012. Age constraint on Burmese amber based on U-Pb dating of zircons. Cretaceous Research 37:155–163.
- Sidorchuk, E.A., V. Perrichot & E.E. Lindquist. 2015. A new fossil mite from French Cretaceous amber (Acari: Heterostigmata: Nasutiacaroidea superfam. nov.), testing evolutionary concepts within the Eleutherengona (Acariformes). Journal of Systematic Palaeontology 14:297–317.
- Sierwald, P. 1990. Morphology and homologous features in the male palpal organ in Pisauridae and other spider families, with notes on the taxonomy of Pisauridae (Arachnida: Araneae). Nemouria 35:1–59.
- Simon, E. 1879. Les Arachnides de France. Volume 7. Roret, Paris: 1–332.
- Simon, E. 1881. Les arachnides de France. Volume 5, part 1. Roret, Paris:1–180.
- Simon, E. 1889. Voyage de M. E. Simon au Venezuela (décembre 1887 – avril 1888). 4e Mémoire. Annales de la Société Entomologique de France (série 6) 9:169–220.
- Simon, E. 1890. Études arachnologiques. 22e Mémoire. XXXIV. Annales de la Société Entomologique de France (série 6) 10:77–124
- Simon, E. 1892. Histoire naturelle des araignées. Volume 1, part 1. Roret, Paris:1–254.
- Simon, E. 1893. Histoire naturelle das araignées, volume 1, part 2. Roret, Paris:257–488.
- Simon, E. 1894. Histoire naturelle des araignées, volume 1, part 3. Roret, Paris:489–760.
- Simon, E. 1895. Histoire naturelle des araignées, volume 1, part 4. Roret, Paris:761–1084.
- Simon, E. 1898. Étude sur les arachnides de la région des Maures (Var). Feuille des Jeunes Naturalistes (série 3) 29:2–4.
- Sørensen, W. 1886. Opiliones. Pp. 53–86. *In* Die Arachniden Australiens nach der Natur Beschrieben und Abgebildet. (L. Koch & E. Keyserling, eds.). Bauer und Raspe, Nürnberg.
- Stuart, M. 1923. Geological traverses from Assam to Myitkyina through the Hukong Valley; Myitkyina to northern Putao;

- Myitkyina to the Chinese frontier. Records of the Geological Survey of India 54:398–411; pl. 29.
- Sundevall, J.C. 1833. Conspectus Arachnidium. C.F. Berling, Londini Gothorum.
- Tetlie O.E. & J.A. Dunlop. 2008. *Geralinura carbonaria* (Arachnida; Uropygi) from Mazon Creek, Illinois, USA, and the origin of subchelate pedipalps in whip scorpions. Journal of Paleontology 82:299–312.
- Thorell, T. 1869. On European spiders. Part I. Review of the European genera of spiders, preceded by some observations on zoological nomenclature. Nova Acta Regiae Societatis Scientiarum Upsaliensis (3)7:1–108.
- Thorell, T. 1870. On European spiders. Part 2. Nova Acta Societas Scientiae Uppsalensis (3)7:109–242.
- Thorell, T. 1876. Sopra alcuni Opilioni (Phalangidea) d'Europa e dell'Asia occidentale, con un quadro dei generi europei di quest'Ordine. Annali del Museo Civico di Storia Naturale di Genoa (serie 1) 8:452–508.
- Thorell, T. 1882. Descrizione di Alcuni Aracnidi Inferiori dell' Arcipelago Malese. Annali del Museo Civico di Storia Naturale di Genova 18:21–69.
- Thorell, T. 1888. Pedipalpi e Scorpioni dell'Arcipelago Malese conservati nel Museo Civico di Storia Naturale di Genova. Annali del Museo Civico di Storia Naturale di Genova, 26:327–428.
- Ubick, D. & J.A. Dunlop. 2005. On the placement of the Baltic amber harvestman *Gonyleptes nemastomoides* Koch & Berendt, 1854, with notes on the phylogeny of Cladonychiidae (Opiliones, Laniatores, Travunioidea). Mitteilungen aus dem Museum für Naturkunde Berlin, Geowissenschaftliche Reihe 8:75–82.
- Wood, H.M., C.E. Griswold & R.G. Gillespie. 2012. Phylogenetic placement of pelican spiders (Archaeidae, Araneae), with insight into evolution of the 'neck' and predatory behaviours of the superfamily Palpimanoidea. Cladistics 28:598–626.
- Wunderlich, J. 1986. Spinnenfauna Gestern und Heute. Fossile Spinnen in Bernstein und ihre heute lebenden Verwandten. Erich Bauer Verlag bei Quelle und Meyer, Wiesbaden.
- Wunderlich, J. 2006. *Spatiator martensi* n. sp., a second species of the extinct spider species Spatiatoridae in Eocene Baltic amber. Zootaxa 1325:313–318.
- Wunderlich, J. 2008a. Descriptions of fossil spider (Araneae) taxa mainly in Baltic amber, as well as certain related extant taxa. Beiträge zur Araneologie 5:44–139.
- Wunderlich, J. 2008b. The dominance of ancient spider families of the Araneae: Haplogyne in the Cretaceous, and the late diversification

- of advanced ecribellate spiders of the Entelegynae after the Cretaceous—Tertiary boundary extinction events, with descriptions of new families. Beiträge zur Araneologie 5:524–675.
- Wunderlich, J. 2011a. Some fossil spiders (Araneae) in Cretaceous ambers. Beiträge zur Araneologie 6:539–557.
- Wunderlich, J. 2011b. Some fossil spiders (Araneae) in Eocene European ambers. Beiträge zur Araneologie 6:472–538.
- Wunderlich, J. 2012a. Description of the first fossil Ricinulei in amber from Burma (Burmese), the first report of this arachnid order from the Mesozoic and from Asia, with notes on the related extinct order Trigonotarbida. Beiträge zur Araneologie 7:233–244.
- Wunderlich, J. 2012b. On the fossil spider (Araneae) fauna in Cretaceous ambers, with descriptions of new taxa from Myanmar (Burma) and Jordan, and on the relationships of the superfamily Leptonetoidea. Beiträge zur Araneologie 7:157–232.
- Wunderlich, J. 2015a. New and rare fossil Arachnida in Cretaceous Burmese Amber (Amblypygi, Ricinulei and Uropygi: Thelephonida). Beiträge zur Araneologie 9:409–436.
- Wunderlich, J. 2015b. On the evolution and the classification of spiders, the Mesozoic spider faunas, and descriptions of new Cretaceous taxa mainly in amber from Myanmar (Burma)(Arachnida: Araneae). Beiträge zur Araneologie 9:21–408.
- Wunderlich, J. 2017a. New extinct taxa of the arachnid order Ricinulei, based on new fossils preserved in mid Cretaceous Burmese amber. Beiträge zur Araneologie 10:48–71.
- Wunderlich, J. 2017b. New and rare fossil spiders (Araneae) in mid Cretaceous amber from Myanmar (Burma), including the description of new extinct families of the suborders Mesothelae and Opisthothelae, as well as notes on the taxonomy, the evolution and the biogeography of the Mesothelae. Beiträge zur Araneologie 10:72–279.
- Yamamoto, S., M. Maruyama & J. Parker. 2016. Evidence for social parasitism of early insect societies by Cretaceous rove beetles. Nature Communications 7:1–9.
- Zachvatkin, A.A. 1952. [The division of the Acarina into orders and their position in the system of the Chelicerata.] Parazitologicheskii Sbornik Zoologicheskii Institut Akademii Nauk SSSR, 14:5–46. [in Russian].
- Zherikhin, V.V. & A.J. Ross. 2000. A review of the history, geology and age of Burmese amber (Burmite). Bulletin of the Natural History Museum London (Geology) 56:3–10.

Manuscript received 15 April 2017, revised 12 June 2017.